PUBLIC SAFETY COMMITTEE

5:00 p.m., Monday, April 9, 2018

The regular meeting of the Public Safety Committee was held at 5:00 p.m., Monday, April 8, 2018 in the City Hall Conference Room, 1207 Palm Boulevard, Isle of Palms, South Carolina. Attending the meeting were Councilmembers Bell and Ward, Chair Smith, Administrator Tucker, Fire Chief Graham, Police Chief Buckhannon, Attorney Halversen and City Clerk Copeland; a quorum was present to conduct business.

1. Chair Smith called the meeting to order and acknowledged that the press and public were duly notified of the meeting in accordance with the Freedom of Information Act.

2. Approval of Previous Meeting's Minutes

MOTION: Councilmember Bell moved to approve the minutes of the March 5, 2018 meeting as submitted; Chair Smith seconded and the motion PASSED UNANIMOUSLY.

3. Citizens' Comments

Rusty Williamson, 605 Carolina, expressed concern about the amount of money the City collects in fines. He was interested in knowing how much was sixty to ninety (60-90) days past due and about people who did not pay the fines at all. He wanted to know if the City was allowing persons with tickets to negotiate them down, and if so, he thought it was wrong. He wanted confirmation that the City was serious about collecting what it was due.

4. Old Business

A. Update on Coyote Management

Chief Buckhannon informed the Committee that the third coyote has been trapped in one (1) of the soft leg traps on March 28th; he also reported that the Police Department had applied Too DNR for a permit to use the Collarum traps. The Collarum traps will be deployed as additions to the soft leg traps currently in place. Since members of Council have shown an interest off having a hunt, the Chief has done some research and learned that the City would need a permit from DNR to do it; in addition, he spoke with the City's insurance carrier who stated, with reasonable certainty, that a hunt would be uninsurable.

Captain Swain distributed a draft of a Coyote Management Plan for the Committee's consideration; he stated the he had taken language from the coyote management plans from Mount Pleasant, Tega Cay, Sullivan's Island and the Coyote Coalition.

Councilmember Bell asked that Captain Swain take this draft and to merge it with the plan from the Coyote Coalition; he said that he has spoken with a member of the coalition and asked that they soften the language in their plan to make it less frightening. He wanted Council to get the management plan for adoption by the City at the next meeting.

Chief Buckhannon asked the Committee to wait and to review the plan that was distributed and to delay any action giving the Department time to get a definite answer about the insurability and the legal status of a hunt. Staff will continue talking with Wild Dunes to find out what they will let

the City do inside the gates. The Chief was confident that the Department could get the answers in thirty (30) days.

Administrator Tucker stated that the draft from the Police Department would be included in the meeting packet for the Council meeting.

Captain Swain investigated the concept of paying a trapper per coyote trapped, and no one he talked to was willing to trap on the island on that basis. The Captain confirmed with Councilmember Bell that he spoke with the man who was at the Coyote Forum who told the Mayor and Councilmember Bell that he would trap, and the City would pay Mr. Covington per coyote trapped. Mr. Covington quoted Captain Swain a trap set fee was sixty dollars ((\$60) and billing the City three hundred to three hundred fifty dollars (\$300-\$350) for each coyote he trapped.

Currently the City is using Critter Control and they charge three hundred fifty dollars (\$350) per month, sixty dollars (\$60) per coyote and thirty dollars (\$30) for other animals trapped.

Chair Smith stated that she wanted three to five thousand dollars (\$3,000-\$5,000) earmarked in the FY19 budget for the services of a researcher to determine approximately how many coyotes are on the island to find out if the City should continue its trapping efforts.

Chief Buckhannon stated that Captain Swain spoke with the trapper in North Carolina who was so successful and learned that he was using the same kind of traps the City is using, and he was using bait like the City. He offered to come here to assist the City's trapper at a rate of two hundred dollars (\$200) per day.

B. Managed Beach Parking Plan

1. Front Beach Traffic Management

Chair Smith stated that she wants to find a way to have a better traffic flow on Front Beach that could be implemented for this beach season.

Captain Usry commented that this week was spring break and Monday and Tuesday were beautiful and warm days and Isle of Palms had traffic backups; when the County Park is full, traffic begins to back up into the intersection. The police reacted quickly and began to push people along to Ocean Boulevard; once on Ocean people slow down looking for a place to park; at that point Beach Services Officers are pulled off their job to push people along on Ocean Boulevard. The Captain stated that the City has spoken to DOT about making 14th Avenue one way to Ocean then to 10th Avenue as a possible way to improve the flow during the busy season. When the traffic begins to back up into the intersection, officers typically close 14th Avenue and force people to turn left or right as they come off the Connector.

As one (1) of the people monitoring and dealing with the traffic issues, Councilmember Bell asked Captain Usry, if she had unlimited funds and personnel, what she would do to deal with traffic issues on the island. She replied that, to be cost effective, the first thing she would do was to have two (2) lanes turn left and two (2) lanes turn right as vehicles come off the Connector and eliminate going straight across on 14th Avenue. The traffic backup created by people going to the County Park would then be on Ocean; to do this would require approval from SCDOT. With personnel and traffic control devices, this was something that could be tested a couple of times.

Chief Buckhannon offered that one (1) change that would make a positive difference would be for the County to relocate the entrance to the parking lot for the County Park further back on 14th Avenue away from Ocean Boulevard.

For the short term, Chair Smith asked what the Police Department would need to direct two (2) lanes of traffic to the right off the Connector, and, if it was additional personnel, would the City consider outsourcing traffic directing to a third party.

Administrator Tucker stated that, for major events where a large crowd of people was expected, the City of Charleston contracts a company to control and direct traffic; this could possibly work for the parking lots.

Captain Usry noted that the contract personnel could not direct traffic in the roadway because that was a responsibility for the Police Department. Contract personnel might be helpful in the parking lots to direct cars into the spaces.

Chief Graham commented that Charleston County Rescue frequently assists with traffic control for a donation which they use to buy equipment; she suggested that they might help the City for a fraction of the cost of a contractor.

Councilmember Bell said that he wanted a definition of what it would take to get it done, separate from worrying about the budget implications. He thought that the money could come from the fines and other traffic mechanisms to have additional money to fund these things.

Captain Usry confirmed that the Police Department has problems recruiting and keeping BSOs.

Chief Buckhannon thought the issue was that being a BSO was a seasonal part-time job, and people in the current economy in Charleston were looking for full time jobs. He opined that the City would continue to have problems filling part-time positions without benefits. He reported that, this year, the Department had initiated a program that people who have worked here before get a starting wage higher than the first-time employee.

From the Visioning meeting, Chair Smith recalled that installing overhead signage at the intersection at the foot of the Connector directing people to turn right had been discussed.

By way of clarification, Administrator Tucker stated that many people who come for a day on the beach are so fixated on their final destination that they do not realize that they can also get to their destination by turning right and then left. Some on Council suggested that, if SCDOT would allow for overhead signage, possibly more people would turn rather than go straight.

Councilmember Bell suggested that Council should seriously consider something that would provide more flexibility, such as electronic signage, that would be less labor intensive and solve the problem long-term.

Chief Buckhannon repeated that the biggest problem was the cars stacking up trying to get into the County Park even when spaces are available.

Captain Usry added that people will sit in their cars when the sign that the lot is full was put up; people who have purchased a gold pass were particularly bad about sitting because they believe that the pass includes space to park when they visit the parks.

Responding to Chair Smith, the Chief said that he did not think the City was charging enough for parking on Ocean Boulevard; the City wants those spaces to turn over, not parking for three or four (3 or 4) hours. People should not be allowed to park in the Front Beach spaces for more than two (2) hours. He suggested that, when people realize how much more parking on the street was than the lots, they would gravitate to the parking lots. When the cars stack up on Front Beach, the BSOs run from one car to the next; the enforcement would be easier if the City were to invest in Segways.

Chair Smith thought that the City should budget for more BSOs.

Councilmember Bell opined that the City should consider increasing the parking fines again and paid parking plans because the demand put on the island is not going to go down. He did not believe that hiring more BSOs would solve the problem.

Chief Buckhannon advised the Committee that, if they increase the parking fines, they should be prepared for negative press on the front end and the back. He stated that, when the rates go up, the three (3) local television stations will be on the island advertising the increase and the phone calls will start. On the back end, when the tickets are issued, the City will face irate people.

Councilmember Ward said that one (1) very important component was being overlooked, and it was the City employee in the window who takes the payments and gets the abuse from those irate drivers simply for doing her job.

The Administrator asked if regulations existed that would allow tickets to be issued if people do not keep moving, and Captain Usry said that they could be ticketed for blocking and obstructing.

Chief Buckhannon said that BSOs could not enforce that regulation, and the Department did not have enough officers to install one (1) at Front Beach. He also noted that, when an officer enforces that violation, he is stopping traffic.

2. Options to implement parallel parking in other areas of the island

The Chair stated that this item was added to the Agenda based on the requests for parallel parking on the southern end of the island at the last Council meeting; she asked the Chief if it was feasible and whether it would be a safety improvement.

Chief Buckhannon replied that parallel parking was the safest way to park in his opinion.

Captain Usry stated that this would definitely be a traffic engineering issue because it would affect spaces, private property owners because of easements and property lines, and it would need Council approval and would have to go through the DOT approval process. She also said that there would be places along Palm that would not be wide enough to accommodate parallel parking.

Councilmember Ward remembered that Stantec had already measured the width of the rights-of-way on the island.

C. Update on micro-surfacing work on Palm Boulevard between 21st and 41st

The information sent to the City stated that the contractor will begin full depth patching the week of April 23rd, assuming that the weather cooperates; the actual micro-surfacing will take place the

week of May 7th through 14th. The contractor is not recommending night work because of the noise and bright lights.

The Administrator has told SCDOT that they must not be working Memorial Day weekend.

MOTION: Councilmember Bell moved to reorder the Agenda to consider item B under New Business at this point in the meeting; Chair Smith seconded and the motion PASSED UNANIMOUSLY.

5. New Business

B. Discussion of Enforcement of Parking and Speeding

Chair Smith was aware that some residents have concerns about parking tickets being enforced, how they were enforced and whether or not there were loop-holes in City ordinances that need to be closed.

Councilmember Bell stated that people were well aware of a repeat offender at Front Beach who was ticketed many times and who paid fractional fines but no late fees. His question was what the City has that has allowed this situation to happen that other cities do not have; therefore, he looked at parking fines in other local municipalities. The offender was issued tickets totaling five thousand seven hundred fifty dollars (\$5,750) over a five (5) year period and has paid nine hundred seventy five dollars (\$975) but never paid a late fee. He recounted being at Front Beach with four (4) BSOs laughing while saying, "Call me the day you guys tow this man's car."

Chief Buckhannon said that whoever said that was "absolutely wrong;" he stated that, when he found out about the total of outstanding tickets this man had, his first words were, "Tow it." When the vehicle was illegally parked over the weekend, it was towed.

By parking in the loading zone, the delivery trucks were having to work around the car, and if a fire truck were called to one (1) of the businesses, it would not be able to get through.

According to Captain Usry, if a vehicle is creating a safety hazard, it can be towed. In her opinion, the problem with the ordinance was the impounding and immobilize; if immobilizing a vehicle would create a problem, as in a loading zone, officers need to be able to tow it immediately.

MOTION: Councilmember Bell moved for staff to look at the ordinances of other municipalities that allow for a vehicle to be towed or impounded when it is blocking and is a public safety hazard in a way that is consistent with the wishes of the Police Department; Chair Smith seconded and the motion PASSED UNANIMOUSLY.

The Administrator stated that according to the City's ordinance as it reads today is that a ticket does not toggle over to immobilization until it is ninety (90) days past due and it has to be more than one (1) ticket. The fact that late fees were not paid was an adjudication of the Court and out of the City's control.

MOTION: Councilmember Bell moved to change the ninety (90) days in the ordinance to thirty (30) days to have more rapid adjudication; Councilmember Ward seconded and the motion PASSED UNANIMOUSLY.

Chief Buckhannon stated that a feature has been added to the iPad for BSOs to notify them that the particular vehicle has "x" number of outstanding tickets and the dollar amount unpaid. A process has been established where the sergeant goes to the scene and the vehicle is either immobilized or towed.

Captain Usry stated that she would also like to see the toggle of three (3) or more unpaid tickets reduced to one (1).

Administrator Tucker noted that the Court sends out a massive amount of late notice letters.

Councilmember Ward stated that the notices of delinquent tickets should stop because the consequences of not paying in time are defined on the ticket.

The Administrator suggested that Attorney Halversen tighten up the parking ordinance rather than making several more motions.

Attorney Halversen indicated that she has already been looking at the ordinance and has other recommendations for changes and would have a draft at the Council meeting on Tuesday, April 24th.

Councilmember Bell complimented the Police Department on the fact that forty-one percent (41%) of all traffic stops in March were issued citations.

Captain Usry repeated that every traffic stop was issued a ticket; some were warnings and others were monetary citations.

Councilmember Bell continued that 37 mph was fifty percent (50%) over 25 mph. He opined that SCDOT did not set a 25 mph speed limit in residential neighborhoods for people to go 37 mph through them. He voiced concern over the speeding on Waterway Boulevard which more and more bicycles and pedestrians use frequently. He urged the Police Department "to ratchet down the speeding."

Councilmember Bell also offered to work with Captain Usry to compile a shorter and more concise and informative monthly report from the Police Department.

A. Review of FY19 Fire and Police Department Budgets for addition and deletions to be considered at the April 11th Budget Workshop

Chair Smith indicated that she had several items for the Committee to consider related to the budget, beginning with increasing the number of BSOs based on the traffic and parking issues on the island.

Councilmember Ward stated that he was opposed to hiring more BSOs because personnel costs account for eighty percent (80%) of the budget. He said that he might be more inclined to support it if Chief Buckhannon and Captain Usry were in favor.

Councilmember Bell said that he would like to know the level of participation by the City's police officers in the duties BSOs perform. He has heard complaints that officers drive by and do not enforce parking violations. As to the budget item for a full time BSO, the Councilmember opined that, in the off-season, the City has police officers to do what is assigned to BSOs during the tourist season.

Chief Buckhannon stated that the island's police officers are responding to four thousand (4,000) telephone calls a month and they are busy; the fact that they ride by a parking violation does not mean they are ignoring it. Many times they are going to a call or busy with some other police matter, and frequently they call in for a BSO to be dispatched to a certain place on the island to write a ticket.

According to the Chief, many of the off-season calls about parking are calls about vehicles not parking four feet (4 ft.) from the roadway, but the Rec Department does not lay down that white line in the off season.

The Chair asked whether a BSO was needed year-round or if the money would be better spent on an additional BSO in the beach season.

Captain Usry stated that having an extra during the beach season would be better.

Administrator Tucker noted that one (1) year-round BSO would be covering the entire island, not just Front Beach and Palm Boulevard. On the subject of hiring additional BSOs, she repeated that the Department has a difficult time hiring the ten (10) covered in the budget and the increased budget would create an artificial cushion.

Chief Buckhannon said that, if the City goes to a year-round parking plan, it would need someone to maintain signs that the BSOs are doing now during the season.

In the past couple of years, money left in the BSO budget at the end of the season has been used to pay a BSO to work part-time year-round, and signs are something he does.

The Chief and Captain agree that a full time BSO year round was not necessary, but they would like to see the BSO wages line increased to keep one (1) BSO part-time and year round.

Councilmember Bell thought that many of the things they were talking about could be self-funding if the fine amounts were increased; he repeated that he would like to see parking tickets go back to fifty dollars (\$50).

Additional benefits to having a full time BSO year-round would be the continuity of having someone with the responsibility of knowing the Code to be able to train the new BSOs hired, and this person would likely be more vested than a part-time person.

The Chair asked what twenty-five thousand dollars (\$25,000) in improvements would look like on the multi-use path on Waterway Boulevard.

If the Committee wanted improvements to the multi-use path, in the Administrator's opinion, the money would be better spent on hiring a consultant to come up with design recommendations.

Assistant Fragoso informed the Chair that the Public Works Committee has recommended funding for the engineering and design of the path on Waterway.

Chair Smith noted that she has brought up crosswalks on Waterway a couple of times, but has gotten little interest from this Committee.

Councilmember Bell stated that, until Council knows how it will pay for the big ticket items in the FY19 budget, the other stuff was not too interesting to him. He voiced doubt that the City could afford all that it has planned to do in the FY19 budget.

Captain Usry commented that crosswalks were for intersections; they could not be placed just anywhere.

The Chair did advocate for three to five thousand dollars (\$3,000-\$5,000) for an expert to get a count of the coyotes on the island, which she thought would be beneficial.

Councilmember Bell also thought a count would be helpful, but he thought that the City could reach out to one (1) of the state's colleges/universities for the job to be done as a research project at little or no cost to the City.

Ever mindful of mounting expenses facing the City, Councilmember Ward stated that he thought spending money on a coyote count should be the last consideration of the City.

The Committee's review of the FY19 budget started with those expenses in the Police Department operating budget that have changed since FY18. The first six (6) lines of the budget are wages with the merit and cost of living increases and associated benefits paid by the City; the same will be true in the Fire Department budget. Funds for the monthly coyote trapping fees and additional funding for coyote hunts or other activities as decided by Council has been increased for FY19...

Councilmember Bell stated that, once the City decided to have a hunt, it would eliminate monthly trapping.

Chief Buckhannon commented that, through his research he has learned that a hunt could wipe out the coyote population, but they would come back to the island and that time frame was unknown.

The Administrator stated that the areas where a hunt could take place were limited; therefore, the City might consider continuing to trap in the other areas of the island. She indicated that her goal was to provide Council with flexibility.

In the budget lines that indicate "see attached note," are other expenditures that have increased, such as the monthly wireless cards has gone up, as well as the data and phone cards in line H82. In cell H85, price increases include Enterpol annual maintenance, elevator maintenance, MDT Visinet charges, power DMS accreditation software subscription, and the addition of intrusion prevention service as mandated by Charleston County Consolidated Dispatch.

Councilmember Ward asked if the personal trainer that was discussed several years ago was still working with the Fire and Police Departments, and he was told that the training continues. The Councilmember then asked about the participation and whether the Department Managers thought that the activity was beneficial.

For both departments, the participation varies depending on the shifts, but it continued to be good, and Chief Graham and Captain Usry thought the activity was valuable for personnel.

Responding to the question about the trainer being on payroll, Councilmember Ward was told that he was paid as an instructor in the Recreation Department.

The details on cell H125 show an increase in the monthly radio fee from Charleston County and the addition of MDM management for mobile data terminals. In Cell H128 is the addition of one thousand dollars (\$1,000) for ESO medical software mandated by Charleston County Consolidated Dispatch.

Chief Graham explained that DHEC was mandating that the Fire Department change the way it reports, and all of the departments in the Charleston County Dispatch system are participating; therefore, the City will benefit from volume purchasing.

Moving on to the Capital Budget for the Police Department, the Administrator noted that five (5) police vehicles were scheduled for replacement in the FY19 budget as well as one (1) pickup for the BSOs. All of the Department's radios and walkies are scheduled for replacement in this budget from reserves, and the speed radar and trailer will be replaced. In addition in-car cameras are to be replaced, as are the seven (7) traffic counters at the Connector and Breach Inlet. Fifty percent (50%) of the cost to replace the roof of the Public Safety Building (PSB) has been rebudgeted in FY19 along with fifty percent (50%) of the repairs to the PSB per the Hill Report.

When Councilmember Bell asked if the Police Department had to replace all of its radios and walkies, both the Chief and Captain Usry answered in the affirmative. Captain Usry explained that the radios in use are no longer serviceable; if one (1) breaks, it cannot be repaired. The City hopes to be able to recycle some of their radios for use by the Public Works Department.

Councilmember Bell asked if the radios were handed off after each shift, and he was told that everyone has a radio that goes home with them at the end of a shift. When the inquiry was made about using cell phones in lieu of radios, Chief Buckhannon said that they could not be used with central dispatching.

The first item on the Fire Department's FY19 Capital Budget is the balance due on the seventy-five foot (75 ft.) ladder truck, followed by the in-vehicle radio replacements; both of which will be paid from reserve funds. Other purchases include the replacement of the Ford F150 truck, a thermal imaging camera, Porta-Count machine for SXB mask fitting (only with failure), the replacement of the Avon rubber boat and motor, RAD-57 medical monitor for carbon monoxide and oxygen (only with failure), the replacement of one all-terrain vehicle, the retainage on the PSB, replacement of the security locks on all the doors at FS2 to be consistent with PSB, relocate PSB generator from the roof to a raised platform on the ground, replacement of the OSB generator day tank, fifty percent (50%) of the cost to replace the roof at the PSB, fifty percent (50%) of the repairs to the PSB per the Hill Report, and repairs and maintenance to FS2 per the Hill Report. Assignments of fund balance for future purchases total five hundred sixty thousand six hundred sixty-seven dollars (\$560,667) for the replacement of twenty-eight (28) self-contained breathing apparatus in 2021 and for large vehicles.

Councilmember Ward stated that businesses on the island pay large sums of money in Hospitality Taxes, two percent (2%) of gross, and he indicated that he wanted to see those funds handled differently in the future. He said that he wants to see one (1) line in the budget that would make the businesses feel like the City was investing something back in them.

When looking at the Hospitality Fund, the Transfers-out to the General Fund are supporting personnel positions within the City, i.e. the Livability Officer, the part-time Animal Control Officer, patrol officers and firefighters.

State ATAX also supports personnel positions in the Police and Fire Departments as they can be justified.

Assistant Fragoso corrected a misunderstanding from earlier in the meeting in that the only tickets that were reduced to twenty five dollars (\$25) were those for no receipt displayed or expired meter; she also noted that a car parked illegally can get a ticket every two (2) hours.

C. Consideration of RFB 2018-01 for new 75 ft. Ladder Truck

Administrator Tucker stated that the down payment of two hundred thousand dollars (\$200,000) was in the FY18 budget, the balance for this particular truck would be in the FY19 budget, and bids have been received. The item on the Agenda is for the recommendation for an award of the contract. A discussion of escalating or delaying future savings for future apparatus could be part of the budget discussions at the Budget Workshop; she said that she did not understand that the Committee did not want to purchase the ladder truck scheduled for replacement in this budget cycle.

When Councilmember Ward asked if the plan was to buy another ladder truck next year, Chief Graham replied that the ninety-five foot (95 ft.) truck was scheduled for replacement in FY20.

Chief Graham stated that, according to the City's Procurement Code, the City went out for sealed bids and received bids from four (4) different manufacturers for six (6) different apparatus that were opened on March 27th. The lowest bid did not meet specifications. The recommendation is to award the contract to Safe Industries for the E-One stainless steel truck priced at eight hundred forty-nine thousand five hundred dollars (\$849,500); the price is over budget by nineteen thousand five hundred dollars (\$19,500). The recommendation is based on the safety factor and the maintenance after the sale.

MOTION: Chair Smith moved to recommend to Ways and Means the award of a contract to Safe Industries for an E-One 75 ft. ladder truck in the amount of \$849,500; Councilmember Bell seconded.

Councilmember Ward asked what the sources of funding would be, and the Administrator stated they would be the following:

FY18 Budget \$200,000 reserves in Capital Projects, Muni ATAX, State ATAX

FY19 Budget \$630,000 Capital Projects \$315,000 Muni ATAX 157,500

State ATAX 157,500

VOTE: The motion PASSED UNANIMOUSLY.

D. Discussion of safety concerns related to location of benches at J.C. Long and Ocean Boulevard

Councilmember Ward said that this item had come from business owners at Front Beach who think that, if a beer delivery truck were to be parked in front of The Windjammer and a fire truck needed to get down Ocean Boulevard, it could not make the turn onto Ocean because of the location of the benches and that they ae bolted down.

Chief Graham said that they would do some measurements and calculations and report back next month.

6. Highlights on Departmental Reports

Since the monthly report from the Police and Fire Departments are posted on the City's website, no synopsis will be included in the minutes

Update on 20th Avenue Crosswalk

Captain Usry reported receiving a communication from Josh Johnson, the Regional Traffic Engineer for SCDOT about the 20th Avenue crosswalk saying that "The crosswalk is signed and marked appropriately. A crosswalk at this location would not be approved if requested today due to several factors. First this crossing is across a total of 3 lanes and a median, making it a long crossing with many conflict points with traffic. Secondly, this crosswalk is located less than 200 feet from a sharp curve and intersection providing its own challenges to drivers such as their focus is not on the possibility of a pedestrian entering the roadway. One option would be to remove this crosswalk to encourage the crossing at the 2 lane crosswalk located 250 feet west of 22nd Avenue or at the traffic signal located at 14th Avenue. The crosswalk west of 22nd Avenue is also near a curve, but being a 2 lane section making it much shorter crossing for the pedestrian and there is much less information for the driver to process at that location. The crosswalk at the traffic signal is, of course, the safest crossing point because the pedestrian signal can be activated." He knows that "here are several crosswalks that have been stamped and, as in the past, this type would be under an encroachment permit at the cost to the City, and, additionally, this would not be a location we would consider a pedestrian activated traffic signal due to its undesirable location and the alternative pedestrian routes to other crosswalks. This location is also not far enough away from 14th Avenue signal to allow any type of signal to stop traffic. The pedestrian crossing demand should be adequately served at the aforementioned crossings to the west and east with no real increase in walking distance."

Captain Usry stated that they were asking if the City would like them to remove the 20th Avenue crosswalk.

Chief Buckhannon explained that SCDOT basically wants crosswalks at an intersection not in the middle of a block.

7. Miscellaneous Business

Discussion of traffic and parking work session

The consensus of the Committee was to hold such a meeting after the budget was adopted.

Next Meeting Date:

8. Executive Session

Executive Session in accordance with S.C. Code Section 30-4-70(a)(2) to receive legal advice regarding potential claims related to enforcement of parking violations

MOTION: Chair Smith moved to go into Executive Session in accordance with S.C. Code Section 30-4-70(a)(2) to receive legal advice regarding potential claims related to enforcement of parking violations at 7:30 p.m.; Councilmember Bell seconded and the motion PASSED UNANIMOUSLY.

The Committee returned to open session at 7:37 p.m. and Chair Smith announced that no action and no vote was taken in Executive Session.


9. Adjournment

MOTION: Chair Smith moved to adjourn the meeting at 7:38 p.m.; Councilmember Ward seconded and the motion PASSED UNANIMOUSLY.

Respectfully submitted:

Marie Copeland City Clerk

City of Isle of Palms, SC Coyote Management Plan



City of Isle of Palms, SC Coyote Management Plan

Purpose

The purpose of this plan is to provide a management strategy and guidelines for staff responses to conflicts with coyotes. Public safety is the City's primary concern and coyotes and other wildlife will be managed with human safety as the priority. The plan seeks to achieve a balance between the importance of human safety and the benefits of maintaining natural wildlife populations. While the City employs educational outreach tools as part of the program to manage human/coyote conflicts, the City recognizes there are situations where immediate control may be necessary.

Strategic Plan

- 1. Create and implement an ongoing education program.
- 2. Provide information about the rights and responsibilities of private property owners.
- 3. Track and monitor coyote activity.

Dangerous - A coyote that has attacked a person, exhibits aggressive behavior towards a person and/or poses a significant threat to human safety.

General definitions:

Coexistence - To exist together at the same time. Coexistence is not passive, but active on the person's part, including actions such as removing specific coyote habitats and employing hazing methods. It provides a mechanism by which persons obtain and maintain a level of knowledge and understanding of coyote ecology, behaviors and appropriate responses.

Feeding of coyotes - For educational purposes the following are definitions of the types and kinds of ways persons typically feed coyotes.

Intentional feeding - A person is actively and intentionally feeding coyotes. This category also includes intentionally providing food for animals that are in the coyote food chain, an example would be a bird or squirrel feeder.

Unintentional feeding - A person is unintentionally providing access to food. Examples are inappropriate composting, fruit from fruit trees left on the ground, pet food/water bowls, barbecue grills, sheds and house doors (garage) left open, etc.

Unsecured trash - Trash accessible to wildlife. Examples would be garbage cans, bags or dumpsters that are uncovered, open, overflowing or where trash is scattered outside the receptacle.

Habitat - Is a place where a coyote lives and grows and includes food, water, and shelter.

Hazing - Is an activity or series of activities that is conducted in an attempt to change the behaviors of habituated coyotes or to instill healthy fear of people back into the local coyote populations. It is not intended to physically damage the coyote, property or persons.

Passive hazing - Occurs without the presence of persons and includes methods used to discourage the presence of coyotes on one's property. This form may include but not be limited to motion activated devices such as sprinklers, spot lights or strobe lights, noisemakers, fence rollers, enclosed dog runs and electric fences.

Active hazing - Involves personal intervention by both physical presence and action. This may include but not be limited to yelling, clapping or waving one's arms to act threatening towards coyotes, as well as the use of devices including noise makers (air horns, whistles, rocks in cans), water from hoses or water guns, or rock/object throwing.

Hazing

A main issue facing jurisdictions is that urban coyotes lose or have lost their fear of humans. Due to the coyote's nature they have easily adapted to urban living and combined with their lack of fear more coyote/human interactions and conflicts have arisen. One solution to this problem is to reinforce the coyote's fear of humans through the utilization of hazing techniques (see definitions). Animal Control will provide educational information to residents on hazing coyotes and suggested techniques.

Lethal Control

The City of Isle of Palms Police Department may implement a program of lethal control when the interactions between persons and coyotes escalate to the level of incident or attack. The City of Isle of Palms Police Department will investigate to substantiate such reports of incidents/ attacks. Lethal control may be utilized when the City determines that a coyote(s) pose an immediate danger to persons. The City recognizes it may be difficult to identify the specific coyote that has become problematic and will take reasonable measures to direct lethal control measures toward the offending coyote.

If a person is being attacked or there is an imminent threat of attack on a person by a coyote, a police officer may act immediately to ensure public safety and remove the threat.

Simultaneous to implementation of lethal control and upon conclusion of lethal control measures a comprehensive awareness and education program will be undertaken by the City of Isle of Palms Police Department in the affected area.

Public Spaces: The City of Isle of Palms Police Department is responsible for the decision as to whether to use lethal control for nuisance wildlife in public spaces with public safety in mind.

Private Property: Property owners within the City of Isle of Palms may employ lawful methods to control nuisance wildlife on their property.

Official Sealed Bid Opening RFB 2018-01 – New 75 ft. Ladder Truck

2:00 p.m., Tuesday, March 27, 2018 Council Chambers of City Hall 1207 Palm Boulevard Isle of Palms, South Carolina

Present: City Administrator Tucker

Assistant City Administrator Fragoso

Fire Chief Ann Graham City Clerk Marie Copeland

Assistant Administrator Fragoso announced the sealed bid opening of RFB 2018-01 –New 75 ft. Ladder Truck and stated that the bid was properly noticed in accordance with the City's Procurement Code on the City's website and advertised in *The Post and Courier*. The deadline for questions was February 16, 2018, the responses were posted as an addendum on the City's website on February 27, 2018 and the bid opening was extended to 2:00 p.m., Tuesday, March 27, 2018.

<u>Bidder</u>	What the Bid Included	<u>BID</u>
1. Safe Industries 5031 Hwy. 53 Easley, SC 29642	2018 E-ONE 75' Typhoon IIXM Aerial with a Cummins L9 450 HP Engine, a 500 Gallon Booster Tank, a 20 Gallon Foam Tank, a Hale QMAX 1500 GPM Pump, a FoamPro 1600 Foam Ready System and a Harrison 10 KW Generator Package	780,900 (alternate)
Safe Industries	2018 E-ONE 75' Typhoon X Stretch Long Cab Aerial with a Stainless Steel Body, a Cummins L9 450 HP Engine, a 500 Gallon Booster Tank and a Hale QMAX 1500 GPM Pump	849,500 (primary bid)
 Rosenbauer Firefighting Technology SC Dealer: South Carolina Fire 146 Litton Drive Lexington, SC 2907 		801,769
3. Sutphen Corporation 6450 Eiterman Road Dublin, Ohio 43016	1 Sutphen SL75 – Mid-mount 75' Ladder 1 Sutphen SLR75 – Read-mount 75' Ladder	799,051 799,051 (alternate)

4. Spartan Fire and Emergency Apparatus

1-2019 7010 Enforcer 75' HAL, Cummins L9 450 HP Diesel Engine, Allison 3000 Transmission, Hale 1500 GPM Pump. 500 Gallon

Water Tank, 12 volt Side and Rear Scene Lights, High Side

319 Southport Road Compartments w/Roll-up Doors on DS and PS Built in Accordance

Roebuck, SC 29376 to NFPA 1901/2016 Edition and Department Provide RFP

Specifications

The bids will be reviewed for compliance with the bid and addendum, and a recommendation of a possible contract will be made at the Public Safety Committee Meeting at 5:00 p.m., Monday, April 9. If a recommendation is made it will go before the Ways and Means Committee at 5:00, Tuesday, April 17 and to City Council at 6:00 P.M., Tuesday, April 24, 2018.

860,937

Respectfully submitted:

Marie Copeland City Clerk



Isle of Palms Fire Department

Monthly Report
March 2018

Isle of Palms Fire Department Table of Contents March 2018

Call Summary Report	1
Call Report	2-3
Call Report for Wild Dunes	4
EMS Response Report	5-8
Incident Report	9
Supplemental Activities	10
Call Classification Breakdown	11-14
Pre-Incident Surveys	15
Fire Inspection Report	16
Training Report	17-18
Water Usage	19-20
Maintenance Report	21-22
Personnel Report	23
Volunteer Activity Report	24
Public Relations Report	25
Special Operations Vehicle Usage Log	26
Overtime Report	27

Isle of Palms Fire Department Call Summary March 2018

- O3/03/18 Personnel responded to a two (2) vehicle accident at Palm Boulevard and the Isle of Palms Connector. Fire crews provided medical care for one patient complaining of minor injuries. Both vehicles were inspected for potential hazards to the public or environment. No issues were found. All personnel cleared from the scene and returned back to service.
- O3/11/18 Personnel responded to a possible structure fire on Edgewater Alley. While en-route, crews were notified that the call originated due to a fire in an oven and that the residents advised that the fire was already extinguished. Fire crews arrived on scene and inspected the area for any heat indications or other hazards associated with the fire. No remaining hazards were found. All crews cleared from the scene and returned back to service.
- O3/14/18 Personnel responded to a water leak at a residence on J.C. Long Boulevard which was reported from a by-stander. Fire crews shut off the water at the meter located at the street. Attempts were made to contact the home-owner to inform them of what had occurred. All personnel cleared from the scene and retuned back to service.
- O3/21/18 Personnel responded to an auto accident on 21st avenue. Upon arrival crews found a three wheeled motor scooter that had lost control and hit the curb. One patient was treated for injuries and transported to the hospital by Charleston County EMS. Fire crews inspected the area for additional hazards resulting from the accident. Once it was determined that there was no further need, all crews cleared from the scene and returned back to service.
- O3/25/18 Personnel responded to a possible structure fire on Grand Pavilion Boulevard. Dispatch notified responding personnel that there was a fire on the stove of the residence. Upon arrival, fire crews found that the fire had already been extinguished. Personnel investigated the area for heat indications and any other possible hazards resulting from the fire. No remaining hazards were found. All personnel cleared from the call and returned back to service.

Isle of Palms Fire Department Call Report March 2018

Date	Dist.	Type of Call	Status	Location
3/1/2018	1	Station Tour	Non-Resident	30 J.C. Long Boulevard
3/1/2018	1	Search	Non-Resident	Beach at 1120 Ocean Boulevard
3/1/2018	1	Alarm Malfunction	Resident	109 Carolina Boulevard
3/2/2018	1	EMS Assist	Non-Resident	1008 Ocean Boulevard
3/2/2018	2	Alarm Malfunction	Resident	5802 Palmetto Drive
3/3/2018	1	EMS Assist	Non-Resident	Ocean Boulevard and Pavilion Drive
3/3/2018	1	EMS Assist	Non-Resident	Palm Boulevard at Isle of Palms Connector
3/3/2018	1	Unintentional False	Resident	3005 Cameron Boulevard
3/4/2018	1	EMS Assist	Resident	Rear of 1515 Palm Boulevard
3/5/2018	2	Unintentional False	Non-Resident	3700 Palm Boulevard
3/6/2018	2	EMS Assist	Resident	240 Forest Trail
3/7/2018	2	EMS Assist	Non-Resident	7600 Palmetto Drive
3/8/2018	1	EMS Assist	Resident	34 31st Avenue
3/9/2018	1	EMS Assist	Resident	2601 Cameron Boulevard
3/9/2018	1	Unclassified	Non-Resident	1004 Ocean Boulevard
3/10/2018	OOJ	Smoke Scare	Non-Resident	Goat Island
3/10/2018	2	Unclassified	Non-Resident	14 Beachwood East
3/10/2018	OOJ	Service Call	Non-Resident	North Charleston
3/10/2018	1	Unclassified	Non-Resident	1008 Ocean Boulevard
3/10/2018	2	EMS Assist	Non-Resident	80 41st Avenue
3/11/2018	2	EMS Assist	Resident	259 Forest Trail
3/11/2018	2	Electrical	Resident	25 Edgewater Alley
3/13/2018	2	EMS Assist		10001 Back Bay Drive
3/13/2018	2	EMS Assist		1 Mariner's Walk Apt. E
3/14/2018	1	Service Call	Resident	15 J.C. Long Boulevard
3/14/2018	2	EMS Assist	Resident	5000 Palm Boulevard
3/15/2018	1	EMS Assist	Non-Resident	30 J.C. Long Boulevard
3/16/2018	1	Service Call	Resident	610 Palm Boulevard
3/16/2018	2	Unintentional False	Non-Resident	15 42nd Avenue
3/17/2018	2	Unintentional False	Non-Resident	15 42nd Avenue
3/17/2018	1	Unintentional False	Resident	6 32nd Avenue
3/17/2018	2	Alarm Malfunction	Resident	3 Duck Lane
3/18/2018	1	EMS Assist	Resident	2905 Waterway Boulevard
3/18/2018	2	EMS Assist	Resident	4 54th Avenue
3/18/2018	1	Unintentional False	Resident	2300 Palm Boulevard
3/19/2018	2	EMS Assist	Non-Resident	7600 Palmetto Drive, Room 115
3/19/2018	2	EMS Assist	Non-Resident	50 41st Avenue
3/19/2018	1	Smoke Detector	Resident	3 Sandshell Court
3/21/2018	1	EMS Assist	Resident	12 21st Avenue
3/21/2018	1	Alarm Malfunction	Resident	1126 Ocean Boulevard, Room 213
3/22/2018	2	Service Call	Resident	8 44th Avenue
3/22/2018	2	Locked-In, Trapped	Resident	4700 Palm Boulevard
3/23/2018	1	EMS Assist	Resident	23 Beachside Drive
3/24/2018	OOJ	Smoke Scare	Non-Resident	
3/24/2018	1	Station Tour	Non-Resident	
3/24/2018	1	Unclassified	Non-Resident	•
3/24/2018	2	Malicious False	Resident	4700 Palm Boulevard
3/25/2018	2	Electrical	Resident	67 Grand Pavilion Boulevard
3/25/2018	1	EMS Assist	Resident	24 26th Avenue
-,,	•			

Isle of Palms Fire Department Call Report March 2018

Date	Dist.	Type of Call	Status	Location
3/26/2018	2	EMS Assist	Non-Resident	5802 Palmetto Drive, Room 211B
3/27/2018	2	EMS Assist	Resident	51 Grand Pavilion Boulevard
3/27/2018	1	Smoke Detector	Resident	102 Charleston Boulevard
3/27/2018	2	EMS Assist	Resident	34 Waterway Island Drive
3/28/2018	1	Station Tour	Non-Resident	30 J.C. Long Boulevard
3/28/2018	1	Station Tour	Non-Resident	30 J.C. Long Boulevard
3/28/2018	1	Station Tour	Non-Resident	30 J.C. Long Boulevard
3/28/2018	1	Service Call	Resident	1 11th Avenue
3/28/2018	2	Public Appearance	Non-Resident	5802 Palmetto Drive
3/28/2018	1	Unclassified	Non-Resident	31 J.C. Long Boulevard
3/29/2018	2	Station Tour	Non-Resident	44 41st Avenue
3/29/2018	1	Unclassified	Non-Resident	Beach @ 10th Avenue
3/31/2018	2	Locked-In, Trapped	Non-Resident	9002 Palmetto Drive

Total Calls District 1 District 2 OOJ/Mutual Aid	62 32 27 3
Resident Non-Resident	30 32
Non-Hesident	UZ
Total EMS Calls	24
District 1	11
District 2	13
OOJ/Mutual Aid	0
Resident	13
Non-Resident	11
Patients Seen	24

Isle of Palms Fire Department Call Report for Wild Dunes

March 2018

Dete	Dist	Tunn of Call	Status	Location
Date	_	Type of Call	Status	
3/2/2018	2	Alarm Malfunction	Resident	5802 Palmetto Drive
3/7/2018	2	EMS Assist	Non-Resident	7600 Palmetto Drive
3/10/2018	2	Unclassified	Non-Resident	14 Beachwood East
3/11/2018	2	Electrical	Resident	25 Edgewater Alley
3/13/2018	2	EMS Assist	Non-Resident	10001 Back Bay Drive
3/13/2018	2	EMS Assist	Non-Resident	1 Mariner's Walk Apartment E
3/19/2018	2	EMS Assist	Non-Resident	7600 Palmetto Drive, Room 115
3/25/2018	2	Electrical	Resident	67 Grand Pavilion Boulevard
3/26/2018	2	EMS Assist	Non-Resident	5802 Palmetto Drive, Room 211B
3/27/2018	2	EMS Assist	Resident	51 Grand Pavilion Boulevard
3/27/2018	2	EMS Assist	Resident	34 Waterway Island Drive
3/28/2017	2	Public Appearance	Non-Resident	5802 Palmetto Drive
3/31/2018	2	Locked-In, Trapped	Non-Resident	9002 Palmetto Drive
			8.	
Total Calls		13		

Total Calis	13
Resident Non-Resident	5 8
Total EMS Calls	7
Resident Non-Resident	2 5
Patients Seen	7



Charleston County Consolidated 9-1-1 Center Isle of Palms Fire Department

Medical Assist Calls Report

March 2018

Incident Number	Response Date	Address	Problem	Jurisdiction	Unit	Time 1st Unit Assigned	Time 1st Unit Arrived	Elapsed
18-0015121	03/01/2018	Nelson St	Cardi_Resp Arrest_Death E 01	North Charles	eton ED. NCE	D.		
10-0015121	03/01/2016	Neison St	Cardi_Resp Arrest_Death E 01	Notal Chanes	EMS	18:12:30	18:19:59	07:29
					IPFD	18:12:30	18:19:43	07:13
18-0015437	03/02/2018	OCEAN BLVD	Sick Person C 02	Isle of Palms				
					EMS	22:41:07	22:49:36	08:29
					IPFD	22:41:07	22:44:51	03:44
18-0015569	03/03/2018	Ocean Blvd / Pavilion Dr	Sick Person B 01	Isle of Palms				
					EMS	14:10:00		
					IPFD	14:10:00	14:13:23	03:23
18-0015584	03/03/2018	Palm Blvd / Isle Of Palms C	onnettoident_Traffic_Transp D 02	Isle of Palms	FD_IPFD			- 1
					EMS	15:29:55	15:36:38	06:43
					IPFD	15:29:55	15:33:20	03:25
18-0015805	03/04/2018	Palm Blvd	Hemorrhage_Lacerations D 03	Isle of Palms	FD_IPFD		· · · · · · · · · · · · · · · · · · ·	
					EMS	12:46:50	12:56:34	09:44
					1PFD	12:46:50	12:50:33	03:43
18-0016383	03/06/2018	Forest Tr	Stab_GSW_Pen Trauma B 02	Isle of Palms				
					EMS	20:08:43	20:18:06	09:23
					IPFD	20:08:43	20:14:15	05:32
18-0016537	03/07/2018	Palmetto Dr	Falls A 02	Isle of Palms				
					EMS	12:22:59	12:38:41	15:42

Incident Number	Response Date	Address	Problem	Jurisdiction	Unit	Time 1st Unit Assigned	Time 1st Unit Arrived	Elapsed
					IPFD	12:22:59	12:29:40	06:41
18-0016685	03/08/2018	31st Av	Heart Problems_AICD C 04	Isle of Palms F	D_IPFD EMS	1:53:59	2:04:25	10:26
					IPFD	1:53:59	2:05:03	11:04
18-0017014	03/09/2018	Cameron Blvd	Allergies_Envenomations D 02	Isle of Palms F	D_IPFD EMS	12:15:46	12:28:01	12:15
				·	IPFD	12:15:46	12:20:38	04:52
18-0017235	03/10/2018	26 WEST MM 211	Accident_Traffic_Transp B 01	North Charlest	on FD_NCFD EMS	11:24:09	11:34:09	10:00
					IPFD	11:24:09	11:25:26	01:17
18-0017289	03/10/2018	Live Oak Dr	*Unconscious_Fainting	Isle of Palms F	FD_IPFD EMS	15:04:21		
					IPFD	15:04:21		
18-0017367	03/10/2018	41st Av	Assault B 01	Isle of Palms F	D_IPFD EMS	19:53:59	20:07:00	13:01
				03	IPFD	19:53:59	20:02:01	08:02
18-0017479	03/11/2018	Forest Tr	Falls B 03	Isle of Palms F	FD_IPFD EMS	10:49:58	11:03:12	13:14
					(PFD	10:49:58	10:56:16	06:18
18-0017945	03/13/2018	BACK BAY DR	Breathing Problems C 01	Isle of Palms F	D_IPFD EMS	12:18:12	12:31:23	13:11
					IPFD	12:18:12	12:29:11	10:59
18-0018062	03/13/2018	Mariners Walk	*Traumatic Injuries	Isle of Palms F	D_IPFD EMS	22:31:47	22:58:53	27:06
					IPFD	22:30:56	22:44:24	13:28
18-0018328	03/14/2018	PALM BLVD	Hemorrhage_Lacerations D 03	Isle of Palms F	D_IPFD			

incident Number	Response Date	Address	Problem	Jurisdiction	Unit	Time 1st Unit Assigned	Time 1st Unit Arrived	Elapsed
					EMS	23:21:59	23:31:20	09:21
					IPFD	23:21:59	23:27:26	05:27
18-0018494	03/15/2018	J C Long Blvd	Falls D 05	Isle of Palms	FD_IPFD EMS	16:19:27	16:26:40	07:13
					IPFD	16:19:27	16:21:36	02:09
18-0018529	03/15/2018	Ocean Blvd	*Unknown Problem_Man Down	Isle of Palms	FD_IPFD EMS	18:30:12		
					IPFD	18:30:12		
18-0018682	03/16/2018	Palm Blvd	Falls B 03	Isle of Palms	FD_IPFD EMS	11:41:47		
					IPFD	11:41:47	11:46:45	04:58
18-0019199	03/18/2018	Waterway Blvd	Unconscious_Fainting D 03	Isle of Palms	FD_IPFD EMS	6:31:42	6:39:45	08:03
					IPFD	6:31:42	6:38:43	07:01
18-0019212	03/18/2018	54th Av	Breathing Problems C 01	Isle of Palms	FD_IPFD EMS	8:32:23	8:41:13	08:50
					IPFD	8:32:23	8:37:07	04:44
18-0019462	03/19/2018	Palmetto Dr	Falls A 02	Isle of Palms	FD_IPFD EMS	6:05:38	6:24:16	18:38
					IPFD	6:05:38	6:16:21	10:43
18-0019544	03/19/2018	41st Av	Heart Problems_AICD C 01	Isle of Palms	FD_IPFD EMS	13:57:49	14:08:08	10:19
					IPFD	13:57:49	14:00:51	03:02
18-0020091	03/21/2018	Cameron Blvd	Accident_Traffic_Transp D 02	Isle of Palms	FD_IPFD EMS	16:30:59	16:36:41	05:42

04/01/2018 Page 3 of 4

Incident Number	Response Date	Address	Problem	Jurisdiction	Unit	Time 1st Unit Assigned	Time 1st Unit Arrived	Elapsed
				<u></u> -	IPFD	16:30:59	16:34:50	03:51
18-0020198	03/22/2018	44th Av	Falls A 04	Isle of Palms	FD_IPFD EMS	3:37:07	3:51:00	13:53
					IPFD	3:37:07	3:45:15	08:08
18-0020635	03/23/2018	Beachside Dr	Falls B 03	Isle of Palms	FD_IPFD EMS	20:33:20	20:44:00	10:40
					IPFD	20:33:20	20:38:39	05:19
18-0021028	03/25/2018	26th Av	Unknown Problem_Man Down B 01	sle of Palms FD	IPFD EMS	14:49:45	14:58:52	09:07
					IPFD	14:50:42	14:58:43	08:01
18-0021133	03/26/2018	Palm Blvd	Unconscious_Fainting C 03	Isle of Palms	FD_IPFD EMS	1:52:29	2:03:51	11:22
					IPFD	1:52:29	2:02:54	10:25
18-0021385	03/27/2018	Grand Pavilion Blvd	Abdominal Pain_Problems C 05	Isle of Palms	FD_IPFD EMS	4:40:23	4:55:17	14:54
					IPFD	4:40:23	4:48:33	08:10
18-0021452	03/27/2018	Waterway Island Dr	Unconscious_Fainting D 03	Isle of Palms	FD_IPFD EMS	13:18:31	13:33:09	14:38
					IPFD	13:18:31	13:24:57	06:26
18-0021797	03/28/2018	J C Long Blvd	Falls D 04	Isle of Palms	FD_IPFD EMS	21:52:58		
					IPFD	21:52:58		
							· · · · · · · · · · · · · · · · · · ·	
			Number of Inc	idents when Ef	AS arrived At	Scene:	26 EMS Average:	11:30
			Number of Inci	dents when IPF	Darrived At	Scene:	28 IPFD Average:	06:21

Isle of Palms Fire Department

incident Report

March 2018

Situation Found	Total	Dist. 1	Dist. 2	Mutual	Year-to- Date 2018	Total March 2017	Year-to- Date 2017
Total Alarms for Month	62	32	27	3	170	72	161
Structure Fire	0	0	0	0	0	0	2
Outside Structure Fire	0	0	0	0	0	1	1 1
Vehicle Fire	0	0	0	0	0	1	1 1
Brush, Grass, Leaves	0	0	0	0	1	Ö	1 1
Trash, Rubbish	0	0	0	0	0	0	0
Explosion - No Fire	0	0	0	0	0	0	l ö
Spill, with Fire	0	0	0	0	0	0	0
Other Fires	0	0	0	0	0	0	0
Overpressure, Rupture	0	0	0	0	0	0	1 0
Emergency Medical Call	24	11	13	0	66	36	76
Locked-In, Trapped	2	0	2	0	4	2	3
Search	1	1	0	0	3	1	4
Extrication	0	Ö	0	0	0	0	
Rescue - Not Classified	0	0	0	0	0	2	3
Spill, Leak - No Fire	0	0	0	0	1	0	2
Power Line	0	0	0	0	0	0	1
Electrical	2	0	2	0	2	1	1
Aircraft Stand-by	0	0	0	0	0	0	Ö
Chemical Spill	0	0	0	0	0	0	0
Hazardous Condition	0	0	0	0	0	0	0
Water Removal	0	0	0	0	0	0	0
Smoke Removal	0	0	0	0	0	0	0
Animal Rescue	0	0	0	0	0	1	1 1
Assist Police	0	0	0	0	1	0	Ö
Unauthorized Burning	0	0	0	0	0	0	1
Move-Up	0	0	0	0	3	1	
Service Call	5	3	1	1	28	3	6
Smoke Scare	2	0	0	2	2	0	4
Contolled Burn	0	0	0	0	0	1	1
Steam, Mistaken for Smoke	0	0	0	0	0	0	0
Malicious False	1	0	1	0	1	1	1
Bomb Scare	0	0	0	0	0	0	0
Alarm Malfunction	4	2	2	0	10	2	5
Unintentional False	6	3	3	0	14	7	12
Unclassified	6	5	1	0	18	1	7
Supplemental	9	7	2	0	16	11	27

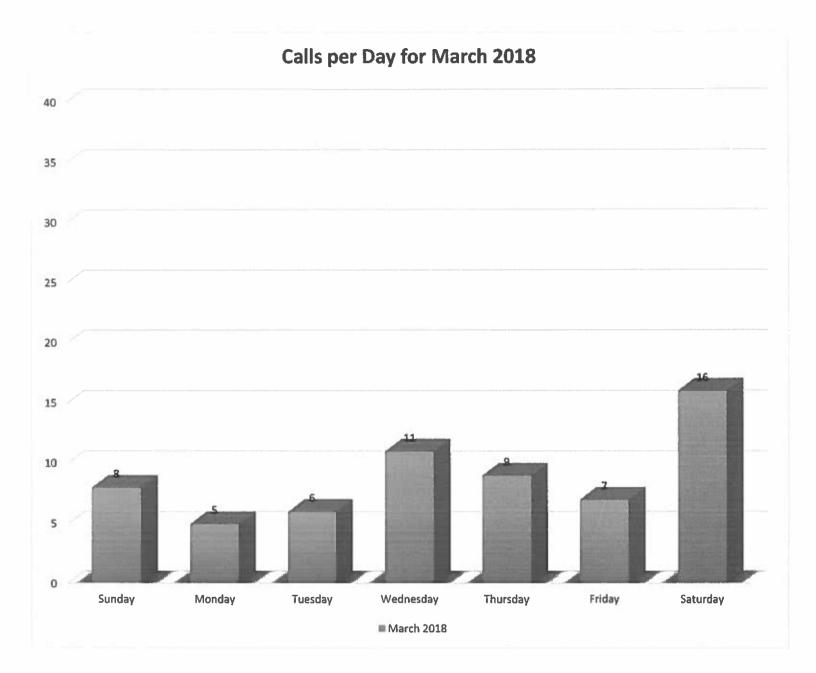
Total Patients Seen for 2018

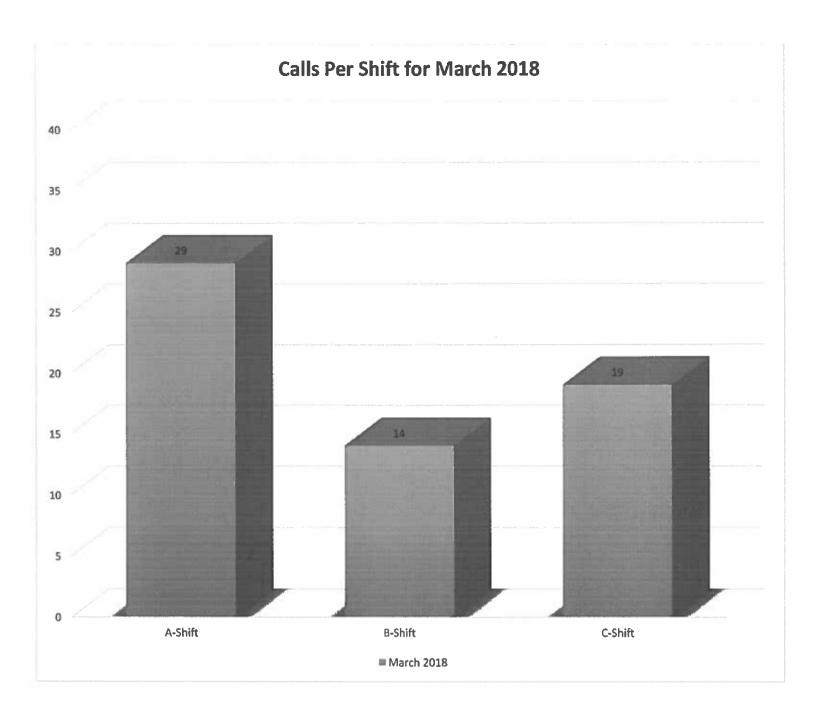
Isle of Palms Fire Department Supplemental Activity Report March 2018

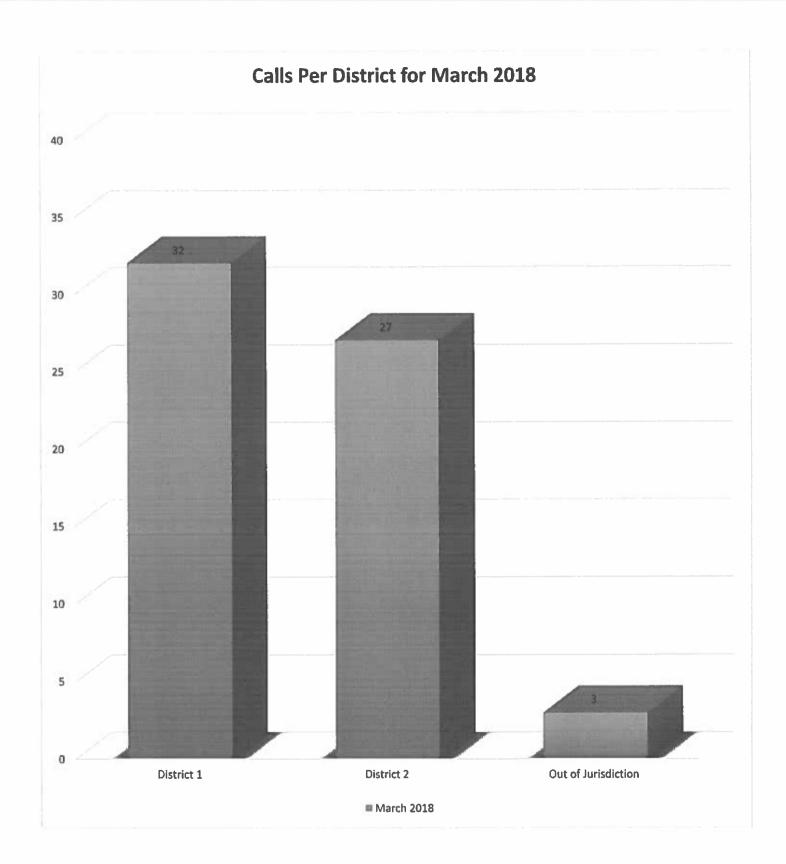
Type of Call	Total	District 1	District 2	Mutual Aid/OOJ	Year-to- Date 2018	Total March 2017	Year-to- Date 2017
Total for the Month	9	7	2	0	16	11	27
Smoke Detector	2	2	0	0	4	0	2
Station Tour	6	5	1	0	7	3	5
Public Education	0	0	0	0	1	1	3
Public Appearance	1	0	1	0	1	2	3
Assist Motorist	0	0	0	0	0	0	0
Public Assist	0	0	0	0	3	5	14
Other	0	0	0	0	0	0	0

Isle of Palms Fire Department Call Classification Breakdown

				Call		auon o	reakdo	WH					
2005	Jan.	Feb.	Mar.	Apr.	May	June	July	Aug.	Sep.	Oct.	Nov.	Dec.	Total
Resident	30	29	27	26	30	29	46	45	31	44	32	22	391
Non-Resident	5	20	19	39	40	52	98	74	38	20	17	14	436
Total	35	49	46	65	70	81	144	119	69	64	49	36	827
2006	Jan.	Feb.	Mar.	Apr.	May	June	July	Aug.	Sep.	Oct.	Nov.	Dec.	Total
Resident	25	36	25	42	32	31	36	40	31	30	25	21	374
Non-Resident	13	13	24	40	57	77	96	66	30	25	19	9	469
	38	49	49	82	89	108	132	106	61	55	44	30	843
Total					7.7						Nov.	Dec.	Total
2007	Jan.	Feb.	Mar.	Apr.	May	June	July	Aug.	Sep.	Oct.			
Resident	24	31	26	32	42	45	44	40	19	30	32	16	381
Non-Resident	15	15	37	44	52	90	109	94	59	28	14	16	573
Total	39	46	63	76	94	135	153	134	78	58	46	32_	954
2008	Jan.	Feb.	Mar.	Apr.	May	June	July	Aug.	Sep.	Oct.	Nov.	Dec.	Total
Resident	26	22	26	21	42	41	38	36	36	45	31	22	386
Non-Resident	11	9	30	30	49	65	80	125	21	33	9	9	471
Total	37	31	56	51	91	106	118	161	57	78	40	31	857
2009	Jan.	Feb.	Mar.	Apr.	May	June	July	Aug.	Sep.	Oct.	Nov.	Dec.	Total
Resident	24	18	18	38	32	46	29	25	41	31	33	22	357
Non-Resident	12	10	20	28	51	78	132	83	41	23	13	8	499
Total	36	28	38	66	83	124	161	108	82	54	46	30	856
2010	Jan.	Feb.	Mar.		May	June	July		Sep.	Oct.	Nov.	Dec.	Total
			ī	Apr.		7		Aug.	_	34		33	403
Resident	37	23	31	26	46	39	33	35	41		25	:	
Non-Resident	10	13	19	39	54	78	163	86	45	29	11	18	565
Total	47	36	50	65	100	117	196	121_	86	63	36	51_	968
2011	Jan.	Feb.	Mar.	Apr.	May	June	July	Aug.	Sep.	Oct.	Nov.	Dec.	<u>Total</u>
Resident	38	29	43	25	26	43	47	48	29	26	25	33	412
Non-Resident	16	11	29	46	43	85	129	96	44	40	18	8	565
Total	54	40	72	71	69	128	176	144	73	66	43	41	977
,	, -	1 70	, ~				170	1 7 7					
2012	Jan.		1			June				Oct.	Nov.	Dec.	Total
2012	Jan.	Feb.	Mar.	Apr.	May	June	July	Aug.	Sep.	Oct.	Nov.	Dec.	Total
2012 Resident	Jan. 24	Feb. 25	Mar. 45	Apr.	May 26	June 27	July 41	Aug. 34	Sep. 29	Oct. 24	Nov. 32	Dec. 35	Total 383
2012 Resident Non-Resident	Jan. 24 11	Feb. 25	Mar. 45 29	Apr. 41 46	May 26 65	June 27 86	July 41 126	Aug. 34 103	Sep. 29 32	Oct. 24 27	Nov. 32 23	Dec. 35 20	Total 383 577
2012 Resident Non-Resident Total	Jan. 24 11 35	Feb. 25 9 34	Mar. 45 29 74	Apr. 41 46 87	26 65 91	June 27 86 113	July 41 126 167	Aug. 34 103 137	Sep. 29 32 61	Oct. 24 27 51	Nov. 32 23 55	Dec. 35 20 55	Total 383 577 960
2012 Resident Non-Resident Total 2013	Jan. 24 11 35 Jan.	Feb. 25 9 34 Feb.	Mar. 45 29 74 Mar.	Apr. 41 46 87 Apr.	26 65 91 May	June 27 86 113 June	July 41 126 167 July	Aug. 34 103 137 Aug.	Sep. 29 32 61 Sep.	Oct. 24 27 51 Oct.	32 23 55 Nov.	35 20 55 Dec.	Total 383 577 960 Total
2012 Resident Non-Resident Total 2013 Resident	Jan. 24 11 35 Jan. 22	Feb. 25 9 34 Feb. 22	Mar. 45 29 74 Mar. 31	41 46 87 Apr. 26	26 65 91 May 42	27 86 113 June 46	July 41 126 167 July 33	Aug. 34 103 137 Aug. 36	29 32 61 Sep.	24 27 51 Oct. 26	32 23 55 Nov.	35 20 55 Dec. 28	Total 383 577 960 Total 380
2012 Resident Non-Resident Total 2013 Resident Non-Resident	Jan. 24 11 35 Jan. 22 11	Feb. 25 9 34 Feb. 22 10	Mar. 45 29 74 Mar. 31 32	Apr. 41 46 87 Apr. 26 21	26 65 91 May 42 58	June 27 86 113 June 46 90	July 41 126 167 July 33 108	Aug. 34 103 137 Aug. 36 103	Sep. 29 32 61 Sep. 41 52	Oct. 24 27 51 Oct. 26 24	Nov. 32 23 55 Nov. 27	Dec. 35 20 55 Dec. 28 15	Total 383 577 960 Total 380 543
2012 Resident Non-Resident Total 2013 Resident Non-Resident Total	Jan. 24 11 35 Jan. 22 11 33	Feb. 25 9 34 Feb. 22 10 32	Mar. 45 29 74 Mar. 31 32 63	Apr. 41 46 87 Apr. 26 21 47	May 26 65 91 May 42 58 100	June 27 86 113 June 46 90 136	July 41 126 167 July 33 108	Aug. 34 103 137 Aug. 36 103 139	Sep. 29 32 61 Sep. 41 52 93	Oct. 24 27 51 Oct. 26 24 50	Nov. 32 23 55 Nov. 27 19 46	Dec. 35 20 55 Dec. 28 15 43	Total 383 577 960 Total 380 543 923
2012 Resident Non-Resident Total 2013 Resident Non-Resident Total 2014	Jan. 24 11 35 Jan. 22 11 33 Jan.	Feb. 25 9 34 Feb. 22 10 32 Feb.	Mar. 45 29 74 Mar. 31 32 63 Mar.	Apr. 41 46 87 Apr. 26 21 47 Apr.	May 26 65 91 May 42 58 100 May	June 27 86 113 June 46 90 136 June	July 41 126 167 July 33 108 141 July	Aug. 34 103 137 Aug. 36 103 139 Aug.	Sep. 29 32 61 Sep. 41 52 93 Sep.	Oct. 24 27 51 Oct. 26 24 50 Oct.	Nov. 32 23 55 Nov. 27 19 46 Nov.	Dec. 35 20 55 Dec. 28 15 43 Dec.	Total 383 577 960 Total 380 543 923 Total
2012 Resident Non-Resident Total 2013 Resident Non-Resident Total 2014 Resident	Jan. 24 11 35 Jan. 22 11 33 Jan. 45	Feb. 25 9 34 Feb. 22 10 32 Feb. 31	Mar. 45 29 74 Mar. 31 32 63 Mar. 23	Apr. 41 46 87 Apr. 26 21 47 Apr. 32	26 65 91 May 42 58 100 May 37	June 27 86 113 June 46 90 136 June 70	July 41 126 167 July 33 108 141 July 39	Aug. 34 103 137 Aug. 36 103 139 Aug. 40	Sep. 29 32 61 Sep. 41 52 93 Sep. 19	Oct. 24 27 51 Oct. 26 24 50 Oct. 38	Nov. 32 23 55 Nov. 27 19 46 Nov. 31	Dec. 35 20 55 Dec. 28 15 43 Dec. 33	Total 383 577 960 Total 380 543 923 Total 438
2012 Resident Non-Resident Total 2013 Resident Non-Resident Total 2014	Jan. 24 11 35 Jan. 22 11 33 Jan.	Feb. 25 9 34 Feb. 22 10 32 Feb.	Mar. 45 29 74 Mar. 31 32 63 Mar.	Apr. 41 46 87 Apr. 26 21 47 Apr.	May 26 65 91 May 42 58 100 May	June 27 86 113 June 46 90 136 June	July 41 126 167 July 33 108 141 July	Aug. 34 103 137 Aug. 36 103 139 Aug.	Sep. 29 32 61 Sep. 41 52 93 Sep.	Oct. 24 27 51 Oct. 26 24 50 Oct.	Nov. 32 23 55 Nov. 27 19 46 Nov.	Dec. 35 20 55 Dec. 28 15 43 Dec.	Total 383 577 960 Total 380 543 923 Total
2012 Resident Non-Resident Total 2013 Resident Non-Resident Total 2014 Resident	Jan. 24 11 35 Jan. 22 11 33 Jan. 45	Feb. 25 9 34 Feb. 22 10 32 Feb. 31	Mar. 45 29 74 Mar. 31 32 63 Mar. 23	Apr. 41 46 87 Apr. 26 21 47 Apr. 32	26 65 91 May 42 58 100 May 37	June 27 86 113 June 46 90 136 June 70	July 41 126 167 July 33 108 141 July 39	Aug. 34 103 137 Aug. 36 103 139 Aug. 40	Sep. 29 32 61 Sep. 41 52 93 Sep. 19	Oct. 24 27 51 Oct. 26 24 50 Oct. 38	Nov. 32 23 55 Nov. 27 19 46 Nov. 31	Dec. 35 20 55 Dec. 28 15 43 Dec. 33	Total 383 577 960 Total 380 543 923 Total 438
2012 Resident Non-Resident Total 2013 Resident Non-Resident Total 2014 Resident Non-Resident	Jan. 24 11 35 Jan. 22 11 33 Jan. 45	Feb. 25 9 34 Feb. 22 10 32 Feb. 31 11	Mar. 45 29 74 Mar. 31 32 63 Mar. 23	Apr. 41 46 87 Apr. 26 21 47 Apr. 32 57	26 65 91 May 42 58 100 May 37	June 27 86 113 June 46 90 136 June 70 77	July 41 126 167 July 33 108 141 July 39 145	Aug. 34 103 137 Aug. 36 103 139 Aug. 40 132	Sep. 29 32 61 Sep. 41 52 93 Sep. 19 47	Oct. 24 27 51 Oct. 26 24 50 Oct. 38 43	Nov. 32 23 55 Nov. 27 19 46 Nov. 31	Dec. 35 20 55 Dec. 28 15 43 Dec. 33	Total 383 577 960 Total 380 543 923 Total 438 694
2012 Resident Non-Resident Total 2013 Resident Non-Resident Total 2014 Resident Non-Resident Total 2015	Jan. 24 11 35 Jan. 22 11 33 Jan. 45 23 68 Jan.	Feb. 25 9 34 Feb. 22 10 32 Feb. 31 11 42	Mar. 45 29 74 Mar. 31 32 63 Mar. 23 24	Apr. 41 46 87 Apr. 26 21 47 Apr. 32 57 89 Apr.	May 26 65 91 May 42 58 100 May 37 89 126 May	June 27 86 113 June 46 90 136 June 70 77 147 June	July 41 126 167 July 33 108 141 July 39 145 184 July	Aug. 34 103 137 Aug. 36 103 139 Aug. 40 132 172 Aug.	Sep. 29 32 61 Sep. 41 52 93 Sep. 19 47 66 Sep.	Oct. 24 27 51 Oct. 26 24 50 Oct. 38 43 81 Oct.	Nov. 32 23 55 Nov. 27 19 46 Nov. 31 19 50	Dec. 35 20 55 Dec. 28 15 43 Dec. 33 27 60	Total 383 577 960 Total 380 543 923 Total 438 694 1132 Total
2012 Resident Non-Resident Total 2013 Resident Non-Resident Total 2014 Resident Non-Resident Total 2015 Resident	Jan. 24 11 35 Jan. 22 11 33 Jan. 45 23 68 Jan. 35	Feb. 25 9 34 Feb. 22 10 32 Feb. 31 11 42 Feb. 38	Mar. 45 29 74 Mar. 31 32 63 Mar. 23 24 47 Mar. 39	Apr. 41 46 87 Apr. 26 21 47 Apr. 32 57 89 Apr. 48	May 26 65 91 May 42 58 100 May 37 89 126 May 35	June 27 86 113 June 46 90 136 June 70 77 147 June 47	July 41 126 167 July 33 108 141 July 39 145 184 July 37	Aug. 34 103 137 Aug. 36 103 139 Aug. 40 132 172 Aug. 33	Sep. 29 32 61 Sep. 41 52 93 Sep. 19 47 66 Sep. 30	Oct. 24 27 51 Oct. 26 24 50 Oct. 38 43 81 Oct. 43	Nov. 32 23 55 Nov. 27 19 46 Nov. 31 19 50 Nov. 30	Dec. 35 20 55 Dec. 28 15 43 Dec. 33 27 60 Dec. 41	Total 383 577 960 Total 380 543 923 Total 438 694 1132 Total 456
2012 Resident Non-Resident Total 2013 Resident Non-Resident Total 2014 Resident Non-Resident Total 2015 Resident Non-Resident	Jan. 24 11 35 Jan. 22 11 33 Jan. 45 23 68 Jan. 35	Feb. 25 9 34 Feb. 22 10 32 Feb. 31 11 42 Feb. 38 20	Mar. 45 29 74 Mar. 31 32 63 Mar. 23 24 47 Mar. 39	Apr. 41 46 87 Apr. 26 21 47 Apr. 32 57 89 Apr. 48 49	26 65 91 May 42 58 100 May 37 89 126 May 35	June 27 86 113 June 46 90 136 June 70 77 147 June 47 100	July 41 126 167 July 33 108 141 July 39 145 184 July 37	Aug. 34 103 137 Aug. 36 103 139 Aug. 40 132 172 Aug. 33 82	Sep. 29 32 61 Sep. 41 52 93 Sep. 19 47 66 Sep. 30 46	Oct. 24 27 51 Oct. 26 24 50 Oct. 38 43 81 Oct. 43	Nov. 32 23 55 Nov. 27 19 46 Nov. 31 19 50 Nov. 30 26	Dec. 35 20 55 Dec. 28 15 43 Dec. 33 27 60 Dec. 41	Total 383 577 960 Total 380 543 923 Total 438 694 1132 Total 456 652
Resident Non-Resident Total 2013 Resident Non-Resident Total 2014 Resident Non-Resident Total 2015 Resident Non-Resident Total	Jan. 24 11 35 Jan. 22 11 33 Jan. 45 23 68 Jan. 35 36 71	Feb. 25 9 34 Feb. 22 10 32 Feb. 31 11 42 Feb. 38 20 58	Mar. 45 29 74 Mar. 31 32 63 Mar. 23 24 47 Mar. 39 37	Apr. 41 46 87 Apr. 26 21 47 Apr. 32 57 89 Apr. 48 49 97	May 26 65 91 May 42 58 100 May 37 89 126 May 35 84 119	June 27 86 113 June 46 90 136 June 70 77 147 June 47 100 147	July 41 126 167 July 33 108 141 July 39 145 184 July 37 126 163	Aug. 34 103 137 Aug. 36 103 139 Aug. 40 132 172 Aug. 33 82 115	Sep. 29 32 61 Sep. 41 52 93 Sep. 19 47 66 Sep. 30 46 76	Oct. 24 27 51 Oct. 26 24 50 Oct. 38 43 81 Oct. 43 35 78	Nov. 32 23 55 Nov. 27 19 46 Nov. 31 19 50 Nov. 30 26 56	Dec. 35 20 55 Dec. 28 15 43 Dec. 33 27 60 Dec. 41 11 52	Total 383 577 960 Total 380 543 923 Total 438 694 1132 Total 456 652 1108
Resident Non-Resident Total 2013 Resident Non-Resident Total 2014 Resident Non-Resident Total 2015 Resident Non-Resident Total 2016	Jan. 24 11 35 Jan. 22 11 33 Jan. 45 23 68 Jan. 35 36 71 Jan.	Feb. 25 9 34 Feb. 22 10 32 Feb. 31 11 42 Feb. 38 20 58 Feb.	Mar. 45 29 74 Mar. 31 32 63 Mar. 23 24 47 Mar. 39 37 76 Mar.	Apr. 41 46 87 Apr. 26 21 47 Apr. 32 57 89 Apr. 48 49 97 Apr.	26 65 91 May 42 58 100 May 37 89 126 May 35 84 119	June 27 86 113 June 46 90 136 June 70 77 147 June 47 100 147 June	July 41 126 167 July 33 108 141 July 39 145 184 July 37 126 163 July	Aug. 34 103 137 Aug. 36 103 139 Aug. 40 132 172 Aug. 33 82 115 Aug.	Sep. 29 32 61 Sep. 41 52 93 Sep. 19 47 66 Sep. 30 46 76 Sep.	Oct. 24 27 51 Oct. 26 24 50 Oct. 38 43 81 Oct. 43 35 78 Oct.	Nov. 32 23 55 Nov. 27 19 46 Nov. 31 19 50 Nov. 30 26 56 Nov.	Dec. 35 20 55 Dec. 28 15 43 Dec. 33 27 60 Dec. 41 11 52 Dec.	Total 383 577 960 Total 380 543 923 Total 438 694 1132 Total 456 652 1108 Total
Resident Non-Resident Total 2013 Resident Non-Resident Total 2014 Resident Non-Resident Total 2015 Resident Non-Resident Total 2016 Resident	Jan. 24 11 35 Jan. 22 11 33 Jan. 45 23 68 Jan. 35 36 71 Jan. 26	Feb. 25 9 34 Feb. 22 10 32 Feb. 31 11 42 Feb. 38 20 58 Feb. 28	Mar. 45 29 74 Mar. 31 32 63 Mar. 23 24 47 Mar. 39 37 76 Mar.	Apr. 41 46 87 Apr. 26 21 47 Apr. 32 57 89 Apr. 48 49 97 Apr. 27	May 26 65 91 May 42 58 100 May 37 89 126 May 35 84 119 May 47	June 27 86 113 June 46 90 136 June 70 77 147 June 47 100 147 June 60	July 41 126 167 July 33 108 141 July 39 145 184 July 37 126 163 July 53	Aug. 34 103 137 Aug. 36 103 139 Aug. 40 132 172 Aug. 33 82 115 Aug. 39	Sep. 29 32 61 Sep. 41 52 93 Sep. 19 47 66 Sep. 30 46 76 Sep. 36	Oct. 24 27 51 Oct. 26 24 50 Oct. 38 43 81 Oct. 43 35 78 Oct. 53	Nov. 32 23 55 Nov. 27 19 46 Nov. 31 19 50 Nov. 30 26 56 Nov.	Dec. 35 20 55 Dec. 28 15 43 Dec. 33 27 60 Dec. 41 11 52 Dec. 32	Total 383 577 960 Total 380 543 923 Total 438 694 1132 Total 456 652 1108 Total 480
Resident Non-Resident Total 2013 Resident Non-Resident Total 2014 Resident Non-Resident Total 2015 Resident Non-Resident Total 2016 Resident Non-Resident Total	Jan. 24 11 35 Jan. 22 11 33 Jan. 45 23 68 Jan. 35 36 71 Jan. 26 17	Feb. 25 9 34 Feb. 22 10 32 Feb. 31 11 42 Feb. 38 20 58 Feb. 28 12	Mar. 45 29 74 Mar. 31 32 63 Mar. 23 24 47 Mar. 39 37 76 Mar. 39 35	Apr. 41 46 87 Apr. 26 21 47 Apr. 32 57 89 Apr. 48 49 97 Apr. 27 39	26 65 91 May 42 58 100 May 37 89 126 May 35 84 119 May 47	June 27 86 113 June 46 90 136 June 70 77 147 June 47 100 147 June 60 93	July 41 126 167 July 33 108 141 July 39 145 184 July 37 126 163 July 53 136	Aug. 34 103 137 Aug. 36 103 139 Aug. 40 132 172 Aug. 33 82 115 Aug. 39 77	Sep. 29 32 61 Sep. 41 52 93 Sep. 19 47 66 Sep. 30 46 76 Sep. 36 55	Oct. 24 27 51 Oct. 26 24 50 Oct. 38 43 81 Oct. 43 35 78 Oct. 53	Nov. 32 23 55 Nov. 27 19 46 Nov. 31 19 50 Nov. 30 26 56 Nov. 40 17	Dec. 35 20 55 Dec. 28 15 43 Dec. 33 27 60 Dec. 41 11 52 Dec. 32 20	Total 383 577 960 Total 380 543 923 Total 438 694 1132 Total 456 652 1108 Total 480 598
Resident Non-Resident Total 2013 Resident Non-Resident Total 2014 Resident Non-Resident Total 2015 Resident Non-Resident Total 2016 Resident Non-Resident Total 2016	Jan. 24 11 35 Jan. 22 11 33 Jan. 45 23 68 Jan. 35 36 71 Jan. 26 17	Feb. 25 9 34 Feb. 22 10 32 Feb. 31 11 42 Feb. 38 20 58 Feb. 28 12 40	Mar. 45 29 74 Mar. 31 32 63 Mar. 23 24 47 Mar. 39 37 76 Mar. 39 35 74	Apr. 41 46 87 Apr. 26 21 47 Apr. 32 57 89 Apr. 48 49 97 Apr. 27 39 66	May 26 65 91 May 42 58 100 May 37 89 126 May 35 84 119 May 47 67	June 27 86 113 June 46 90 136 June 70 77 147 June 47 100 147 June 60 93 153	July 41 126 167 July 33 108 141 July 39 145 184 July 37 126 163 July 53 136 189	Aug. 34 103 137 Aug. 36 103 139 Aug. 40 132 172 Aug. 33 82 115 Aug. 39 77	Sep. 29 32 61 Sep. 41 52 93 Sep. 19 47 66 Sep. 30 46 76 Sep. 36 55	Oct. 24 27 51 Oct. 26 24 50 Oct. 38 43 81 Oct. 43 35 78 Oct. 53 30 83	Nov. 32 23 55 Nov. 27 19 46 Nov. 31 19 50 Nov. 30 26 56 Nov. 40 17	Dec. 35 20 55 Dec. 28 15 43 Dec. 33 27 60 Dec. 41 11 52 Dec. 32 20 52	Total 383 577 960 Total 380 543 923 Total 438 694 1132 Total 456 652 1108 Total 480 598 1078
Resident Non-Resident Total 2013 Resident Non-Resident Total 2014 Resident Non-Resident Total 2015 Resident Non-Resident Total 2016 Resident Non-Resident Total 2016 Resident Non-Resident Total 2017	Jan. 24 11 35 Jan. 22 11 33 Jan. 45 23 68 Jan. 35 36 71 Jan. 26 17 43 Jan.	Feb. 25 9 34 Feb. 22 10 32 Feb. 31 11 42 Feb. 38 20 58 Feb. 28 12 40 Feb.	Mar. 45 29 74 Mar. 31 32 63 Mar. 23 24 47 Mar. 39 37 76 Mar. 39 35 74 Mar.	Apr. 41 46 87 Apr. 26 21 47 Apr. 32 57 89 Apr. 48 49 97 Apr. 27 39 66 Apr.	May 26 65 91 May 42 58 100 May 37 89 126 May 35 84 119 May 47 67 114 May	June 27 86 113 June 46 90 136 June 70 77 147 June 47 100 147 June 60 93 153 June	July 41 126 167 July 33 108 141 July 39 145 184 July 37 126 163 July 53 136 189 July	Aug. 34 103 137 Aug. 36 103 139 Aug. 40 132 172 Aug. 33 82 115 Aug. 39 77 116 Aug.	Sep. 29 32 61 Sep. 41 52 93 Sep. 19 47 66 Sep. 30 46 76 Sep. 36 55 91 Sep.	Oct. 24 27 51 Oct. 26 24 50 Oct. 38 43 81 Oct. 43 35 78 Oct. 53 30 83 Oct.	Nov. 32 23 55 Nov. 27 19 46 Nov. 31 19 50 Nov. 30 26 56 Nov. 40 17 57 Nov.	Dec. 35 20 55 Dec. 28 15 43 Dec. 33 27 60 Dec. 41 11 52 Dec. 32 20 52 Dec.	Total 383 577 960 Total 380 543 923 Total 438 694 1132 Total 456 652 1108 Total 480 598 1078 Total
Resident Non-Resident Total 2013 Resident Non-Resident Total 2014 Resident Non-Resident Total 2015 Resident Non-Resident Total 2016 Resident Non-Resident Total 2016	Jan. 24 11 35 Jan. 22 11 33 Jan. 45 23 68 Jan. 35 36 71 Jan. 26 17	Feb. 25 9 34 Feb. 22 10 32 Feb. 31 11 42 Feb. 38 20 58 Feb. 28 12 40	Mar. 45 29 74 Mar. 31 32 63 Mar. 23 24 47 Mar. 39 37 76 Mar. 39 35 74	Apr. 41 46 87 Apr. 26 21 47 Apr. 32 57 89 Apr. 48 49 97 Apr. 27 39 66 Apr. 47	May 26 65 91 May 42 58 100 May 37 89 126 May 35 84 119 May 47 67	June 27 86 113 June 46 90 136 June 70 77 147 June 47 100 147 June 60 93 153	July 41 126 167 July 33 108 141 July 39 145 184 July 37 126 163 July 53 136 189	Aug. 34 103 137 Aug. 36 103 139 Aug. 40 132 172 Aug. 33 82 115 Aug. 39 77	Sep. 29 32 61 Sep. 41 52 93 Sep. 19 47 66 Sep. 30 46 76 Sep. 36 55	Oct. 24 27 51 Oct. 26 24 50 Oct. 38 43 81 Oct. 43 35 78 Oct. 53 30 83	Nov. 32 23 55 Nov. 27 19 46 Nov. 31 19 50 Nov. 30 26 56 Nov. 40 17	Dec. 35 20 55 Dec. 28 15 43 Dec. 33 27 60 Dec. 41 11 52 Dec. 32 20 52	Total 383 577 960 Total 380 543 923 Total 438 694 1132 Total 456 652 1108 Total 480 598 1078
Resident Non-Resident Total 2013 Resident Non-Resident Total 2014 Resident Non-Resident Total 2015 Resident Non-Resident Total 2016 Resident Non-Resident Total 2016 Resident Non-Resident Total 2017	Jan. 24 11 35 Jan. 22 11 33 Jan. 45 23 68 Jan. 35 36 71 Jan. 26 17 43 Jan.	Feb. 25 9 34 Feb. 22 10 32 Feb. 31 11 42 Feb. 38 20 58 Feb. 28 12 40 Feb.	Mar. 45 29 74 Mar. 31 32 63 Mar. 23 24 47 Mar. 39 37 76 Mar. 39 35 74 Mar.	Apr. 41 46 87 Apr. 26 21 47 Apr. 32 57 89 Apr. 48 49 97 Apr. 27 39 66 Apr.	May 26 65 91 May 42 58 100 May 37 89 126 May 35 84 119 May 47 67 114 May	June 27 86 113 June 46 90 136 June 70 77 147 June 47 100 147 June 60 93 153 June	July 41 126 167 July 33 108 141 July 39 145 184 July 37 126 163 July 53 136 189 July	Aug. 34 103 137 Aug. 36 103 139 Aug. 40 132 172 Aug. 33 82 115 Aug. 39 77 116 Aug.	Sep. 29 32 61 Sep. 41 52 93 Sep. 19 47 66 Sep. 30 46 76 Sep. 36 55 91 Sep.	Oct. 24 27 51 Oct. 26 24 50 Oct. 38 43 81 Oct. 43 35 78 Oct. 53 30 83 Oct.	Nov. 32 23 55 Nov. 27 19 46 Nov. 31 19 50 Nov. 30 26 56 Nov. 40 17 57 Nov.	Dec. 35 20 55 Dec. 28 15 43 Dec. 33 27 60 Dec. 41 11 52 Dec. 32 20 52 Dec.	Total 383 577 960 Total 380 543 923 Total 438 694 1132 Total 456 652 1108 Total 480 598 1078 Total
Resident Non-Resident Total 2013 Resident Non-Resident Total 2014 Resident Non-Resident Total 2015 Resident Non-Resident Total 2016 Resident Non-Resident Total 2017 Resident	Jan. 24 11 35 Jan. 22 11 33 Jan. 45 23 68 Jan. 35 36 71 Jan. 26 17 43 Jan. 34	Feb. 25 9 34 Feb. 22 10 32 Feb. 31 11 42 Feb. 28 12 40 Feb. 29	Mar. 45 29 74 Mar. 31 32 63 Mar. 23 24 47 Mar. 39 37 76 Mar. 39 35 74 Mar. 38	Apr. 41 46 87 Apr. 26 21 47 Apr. 32 57 89 Apr. 48 49 97 Apr. 27 39 66 Apr. 47	May 26 65 91 May 42 58 100 May 37 89 126 May 35 84 119 May 47 67 114 May 37	June 27 86 113 June 46 90 136 June 70 77 147 June 47 100 147 June 60 93 153 June 39	July 41 126 167 July 33 108 141 July 39 145 184 July 37 126 163 July 53 136 189 July 41	Aug. 34 103 137 Aug. 36 103 139 Aug. 40 132 172 Aug. 33 82 115 Aug. 39 77 116 Aug. 34	Sep. 29 32 61 Sep. 41 52 93 Sep. 19 47 66 Sep. 30 46 76 Sep. 36 55 91 Sep.	Oct. 24 27 51 Oct. 26 24 50 Oct. 38 43 81 Oct. 43 35 78 Oct. 53 30 83 Oct. 44	Nov. 32 23 55 Nov. 27 19 46 Nov. 31 19 50 Nov. 30 26 56 Nov. 40 17 57 Nov.	Dec. 35 20 55 Dec. 28 15 43 Dec. 33 27 60 Dec. 41 11 52 Dec. 32 20 52 Dec. 35	Total 383 577 960 Total 380 543 923 Total 438 694 1132 Total 456 652 1108 Total 480 598 1078 Total
Resident Non-Resident Total 2013 Resident Non-Resident Total 2014 Resident Non-Resident Total 2015 Resident Non-Resident Total 2016 Resident Non-Resident Total 2017 Resident Non-Resident Total	Jan. 24 11 35 Jan. 22 11 33 Jan. 45 23 68 Jan. 35 36 71 Jan. 26 17 43 Jan. 34 8	Feb. 25 9 34 Feb. 22 10 32 Feb. 31 11 42 Feb. 38 20 58 Feb. 28 12 40 Feb. 29 18	Mar. 45 29 74 Mar. 31 32 63 Mar. 23 24 47 Mar. 39 37 76 Mar. 39 35 74 Mar. 38 34	Apr. 41 46 87 Apr. 26 21 47 Apr. 32 57 89 Apr. 48 49 97 Apr. 27 39 66 Apr. 47 57	May 26 65 91 May 42 58 100 May 37 89 126 May 35 84 119 May 47 67 114 May 37	June 27 86 113 June 46 90 136 June 70 77 147 June 47 100 147 June 60 93 153 June 39 98 137	July 41 126 167 July 33 108 141 July 39 145 184 July 37 126 163 July 53 136 189 July 41 159 200	Aug. 34 103 137 Aug. 36 103 139 Aug. 40 132 172 Aug. 33 82 115 Aug. 39 77 116 Aug. 34 91 125	Sep. 29 32 61 Sep. 41 52 93 Sep. 19 47 66 Sep. 30 46 76 Sep. 36 55 91 Sep. 58 50 108	Oct. 24 27 51 Oct. 26 24 50 Oct. 38 43 81 Oct. 43 35 78 Oct. 53 30 83 Oct. 44	Nov. 32 23 55 Nov. 27 19 46 Nov. 31 19 50 Nov. 30 26 56 Nov. 40 17 57 Nov. 28 17	Dec. 35 20 55 Dec. 28 15 43 Dec. 33 27 60 Dec. 41 11 52 Dec. 32 20 52 Dec. 35 13 48	Total 383 577 960 Total 380 543 923 Total 438 694 1132 Total 456 652 1108 Total 480 598 1078 Total 464 661
Resident Non-Resident Total 2013 Resident Non-Resident Total 2014 Resident Non-Resident Total 2015 Resident Non-Resident Total 2016 Resident Non-Resident Total 2017 Resident Non-Resident Total 2017 Resident Non-Resident Total 2017	Jan. 24 11 35 Jan. 22 11 33 Jan. 45 23 68 Jan. 35 36 71 Jan. 26 17 43 Jan. 34 8 42 Jan.	Feb. 25 9 34 Feb. 22 10 32 Feb. 31 11 42 Feb. 28 12 40 Feb. 29 18 47 Feb.	Mar. 45 29 74 Mar. 31 32 63 Mar. 23 24 47 Mar. 39 37 76 Mar. 39 35 74 Mar. 38 34 72 Mar.	Apr. 41 46 87 Apr. 26 21 47 Apr. 32 57 89 Apr. 48 49 97 Apr. 27 39 66 Apr. 47	May 26 65 91 May 42 58 100 May 37 89 126 May 35 84 119 May 47 67 114 May 37	June 27 86 113 June 46 90 136 June 70 77 147 June 47 100 147 June 60 93 153 June 39 98	July 41 126 167 July 33 108 141 July 39 145 184 July 37 126 163 July 53 136 189 July 41 159	Aug. 34 103 137 Aug. 36 103 139 Aug. 40 132 172 Aug. 33 82 115 Aug. 39 77 116 Aug. 34 91	Sep. 29 32 61 Sep. 41 52 93 Sep. 19 47 66 Sep. 30 46 76 Sep. 36 55 91 Sep. 58 50	Oct. 24 27 51 Oct. 26 24 50 Oct. 38 43 81 Oct. 43 35 78 Oct. 53 30 83 Oct. 44 39 83	Nov. 32 23 55 Nov. 27 19 46 Nov. 31 19 50 Nov. 30 26 56 Nov. 40 17 57 Nov. 28 17 45	Dec. 35 20 55 Dec. 28 15 43 Dec. 33 27 60 Dec. 41 11 52 Dec. 32 20 52 Dec. 35 13	Total 383 577 960 Total 380 543 923 Total 438 694 1132 Total 456 652 1108 Total 480 598 1078 Total 464 661 1125 Total
Resident Non-Resident Total 2013 Resident Non-Resident Total 2014 Resident Non-Resident Total 2015 Resident Non-Resident Total 2016 Resident Non-Resident Total 2017 Resident Non-Resident Total 2017 Resident Non-Resident Total 2017 Resident Non-Resident Total 2017	Jan. 24 11 35 Jan. 22 11 33 Jan. 45 23 68 Jan. 35 36 71 Jan. 26 17 43 Jan. 34 8 42 Jan. 51	Feb. 25 9 34 Feb. 32 Feb. 38 20 58 Feb. 28 12 40 Feb. 29 18 47 Feb. 22	Mar. 45 29 74 Mar. 31 32 63 Mar. 23 24 47 Mar. 39 37 76 Mar. 39 35 74 Mar. 38 34 72 Mar. 30	Apr. 41 46 87 Apr. 26 21 47 Apr. 32 57 89 Apr. 48 49 97 Apr. 27 39 66 Apr. 47 57	May 26 65 91 May 42 58 100 May 37 89 126 May 35 84 119 May 47 67 114 May 37	June 27 86 113 June 46 90 136 June 70 77 147 June 47 100 147 June 60 93 153 June 39 98 137	July 41 126 167 July 33 108 141 July 39 145 184 July 37 126 163 July 53 136 189 July 41 159 200	Aug. 34 103 137 Aug. 36 103 139 Aug. 40 132 172 Aug. 33 82 115 Aug. 39 77 116 Aug. 34 91 125	Sep. 29 32 61 Sep. 41 52 93 Sep. 19 47 66 Sep. 30 46 76 Sep. 36 55 91 Sep. 58 50 108	Oct. 24 27 51 Oct. 26 24 50 Oct. 38 43 81 Oct. 43 35 78 Oct. 53 30 83 Oct. 44 39 83	Nov. 32 23 55 Nov. 27 19 46 Nov. 31 19 50 Nov. 30 26 56 Nov. 40 17 57 Nov. 28 17 45	Dec. 35 20 55 Dec. 28 15 43 Dec. 33 27 60 Dec. 41 11 52 Dec. 32 20 52 Dec. 35 13 48	Total 383 577 960 Total 380 543 923 Total 438 694 1132 Total 456 652 1108 Total 480 598 1078 Total 464 661 1125 Total 103
Resident Non-Resident Total 2013 Resident Non-Resident Total 2014 Resident Non-Resident Total 2015 Resident Non-Resident Total 2016 Resident Non-Resident Total 2017 Resident Non-Resident Total 2017 Resident Non-Resident Total 2017	Jan. 24 11 35 Jan. 22 11 33 Jan. 45 23 68 Jan. 35 36 71 Jan. 26 17 43 Jan. 34 8 42 Jan.	Feb. 25 9 34 Feb. 22 10 32 Feb. 31 11 42 Feb. 28 12 40 Feb. 29 18 47 Feb.	Mar. 45 29 74 Mar. 31 32 63 Mar. 23 24 47 Mar. 39 37 76 Mar. 39 35 74 Mar. 38 34 72 Mar.	Apr. 41 46 87 Apr. 26 21 47 Apr. 32 57 89 Apr. 48 49 97 Apr. 27 39 66 Apr. 47 57	May 26 65 91 May 42 58 100 May 37 89 126 May 35 84 119 May 47 67 114 May 37	June 27 86 113 June 46 90 136 June 70 77 147 June 47 100 147 June 60 93 153 June 39 98 137	July 41 126 167 July 33 108 141 July 39 145 184 July 37 126 163 July 53 136 189 July 41 159 200	Aug. 34 103 137 Aug. 36 103 139 Aug. 40 132 172 Aug. 33 82 115 Aug. 39 77 116 Aug. 34 91 125	Sep. 29 32 61 Sep. 41 52 93 Sep. 19 47 66 Sep. 30 46 76 Sep. 36 55 91 Sep. 58 50 108	Oct. 24 27 51 Oct. 26 24 50 Oct. 38 43 81 Oct. 43 35 78 Oct. 53 30 83 Oct. 44 39 83	Nov. 32 23 55 Nov. 27 19 46 Nov. 31 19 50 Nov. 30 26 56 Nov. 40 17 57 Nov. 28 17 45	Dec. 35 20 55 Dec. 28 15 43 Dec. 33 27 60 Dec. 41 11 52 Dec. 32 20 52 Dec. 35 13 48	Total 383 577 960 Total 380 543 923 Total 438 694 1132 Total 456 652 1108 Total 480 598 1078 Total 464 661 1125 Total







Isle of Palms Fire Department Completed Pre-Incident Surveys March 2018

Business Name	Address
Banana Cabana	1130 Ocean Boulevard
Ben & Jerry's	1109 Ocean Boulevard
Coda del Pesco	1130.5 Ocean Boulevard
Island Mermaid	1009 Ocean Boulevard
Island Surf Shop	1101 Ocean Boulevard
Isle of Palms Water Commission	82 Morgan Place Drive
Lagoon Villas	Lagoon Road
Lagoon Villas Pool House	5 Lagoon Road
Morgan Place Pool House	615 Morgan Place Drive
Ocean Inn	1116 Ocean Boulevard
Ocean Palms Villas	1010 Ocean Boulevard
Seagrove Villas	8 Seagrove Lane
Seaside Inn	1004 Ocean Boulevard
Splash (Vacant)	1012 Ocean Boulevard
Sweetgrass Pavilion	5803 Palmetto Drive
The Dinghy	8 J.C. Long Boulevard
U.S. Postal Service	1000 Palm Boulevard
VFW	1004 Ocean Boulevard
Wild Dunes Pool	60 Back Court
Wild Dunes Yaht Harbor Showers and Bathroom	40 41st Avenue

Isle of Palms Fire Department Fire Inspection Report Prepared by Fire Inspector Stafford March 2018

Date	Name of Business	Routine	Re-Inspect	Occupancy	Violations	Next Inspection
3/1/2018	Coastilina Realty		х	Business	2	4/1/2018
3/8/2018	Edward Jones Financial		х	Business	0	12/12/2018
3/12/2018	Seascape	X		Residential	22 _	4/12/2018
3/13/2018	Circle K/BP		Х _	Mercantile	4	4/13/2018
3/13/2018	Beachside Roofing	X		Business	4	4/13/2018
3/14/2018	The Dinghy		х	Assembly	0	2/9/2019
3/19/2018	Wyndam Properties		х	Business	0	8/15/2018
3/22/2018	Sea Cabins	X		Residential	13	4/22/2018
3/22/2018	Sweegrass Properties	Х		Business	10	4/22/2018
3/26/2018	VFW	Х		Assembly	3	4/26/2018
3/26/2018	Carolina One Realty	х		Business	1	4/26/2018
					1	
				-		
	"					
						
	<u> </u>					

INSPECTION YEAR		2018	2017	
Total Occupancies Inspected For The Mont	h ˈ	11	20	
Total Number of Violations Found		59	172	
Total Number of Violations Corrected		29	55	
INSPECTIONS BY OCCUPANCY TYPE		2017	_	
Assembly	'	2	Hydrant Inspections Conducted	0
Business		6	Hydrant Maintenance Completed	0
Factory		0	Hydrant Markers Installed	0
Hazardous		0		
Mercantile		1		
Residential		2		
Miscellaneous		0		
	Total	11	-	

3/1/2018	Attended a webinar for possible new inspection software.
3/10/2018	Attended a Fireworks for Firemarshals class at SCFA.
3/26/2018	Met with Pastor of the Baptist Church and discussed violations found.
3/27/2018	Met with the owner of Morgan Creek Grill and discussed violations found.

Isle of Palms Fire Department Training Report March 2018

Career Personnel	Hours
Chief Graham	18
Battalion Chief Hathaway	44.5
Battalion Chief Bullock	17
Battalion Chief Eagle	25.5
Battalion Chief Smith	32.5
Captain Bacon	31.97
Captain Giddens	53.49
Captain Hall	37.08
Fire Inspector Stafford	18.5
Bozman	50.74
Burnette	73.12
Carroll	24.15
Chapleau	32.75
Crisp	19.5
Fassos	54.06
Graves	39.13
Gray	44.9
Helm	35
Steven Helm	49
Heyward	28.5
Hogan	43.5
Lawrence	54.32
Marlow	20.83
Mello	33.98
Micalizzi	77.64
Puckhaber	11.5
Rourk	124.82
Rousse	39.5
Schwartz	40.16
Sezginalp	23.5
Stickney	56.12
Teague	3
Wheat	60.05
Total for Month	1318.31
Average Per Person	39.9

Isle of Palms Fire Department Training Report March 2018

Career Personnel

Total Training Hours 1318.31 Hours per Person 39.9

All personnel received training in Fire Extinguisher Safety, Fire Department Communications, OSHA Bloodborne Pathogens Safety, and Medical Continuing Education of Special Healthcare Needs, OB Emergencies, Infectious Disease, Pain Management, Psychiatric and Behavioral Emergencies, Toxicological Emergencies, Neurological Emergencies, Endocrine Emergencies, Immunological Emergencies, Stroke, Trauma Triage, Hemorrhage Control, and Central Nervous System Injury.

All Officers received training in Legal Responsibilities and Liabilities.

All Engineers received training in Fleet Program Accidents and Emergencies for Emergency Vehicle Operators.

All Firefighters received training in Fire Streams.

Chief Graham participated in the Charleston Metro Marine training which consisted of Diving Injuries, Charleston County Emergency Operations Center National Incident Management Operations, Marine Response, Search and Rescue Overview, and Communications.

Fire Inspector Stafford successfully completed the South Carolina Fire Academy Pyrotechnic Training Seminar.

Engineer Rourk completed the South Carolina Fire Academy Fire Officer I course.

Firefighters Bozman, Crisp, and Schwartz completed the National Registry of EMTs practical skills test.

Isle of Palms Fire Department Monthly Water Usage Log March 2018

DATE	BACK FLUSH	TRAINING	FIRE	TESTING	DAILY TOTAL
1	3,000				3,000
2	500				500
3	0				0
4	0				0
5	2,500				2,500
6	3,000				3,000
7	2,500				2,500
8	3,000				3,000
9	500				500
10	0				0
11	0				0
12	2,500				2,500
13	3,000				3,000
14	2,500				2,500
15	3,000				3,000
16	500				500
17	0				0
18	0				0
19	2,500				2,500
20	3,000				3,000
21	2,500				2,500
22	3,000	5,000	_		8,000
23	500				500
24	0				0
25	0				0
26	2,500				2,500
27	3,000				3,000
28	2,500				2,500
29	3,000				3,000
30	500				500
31	0				0
Total	49,500	5,000	0	0	54,500

Water Department notified on: 04/02/2018

Fax #: 886-6894

Isle of Palms Fire Department 2018 Annual Water Usage

Month	Back Flush	Training	Firefighting	Testing	Total
January	54,000				54,000
February	46,000				46,000
March	49,500	5,000			54,500
April					0
May					0
June					0
July					0
August					0
September					0
October					0
November					0
December					0
Total	149,500	5,000	0	0	154,500

Isle of Palms Fire Department Maintenance Report March 2018

			Dept.		Outside		
Date	Unit/Station	Description	Man-Hrs.	Cost	Man-Hrs.	Cost	Account
2/8	Station 1	Technician adjusted dust cover away from pully and performed preventative maintenance on washing machine	0.00	\$0.00	0.00	\$320.77	1045205026
2/8	Station 2	Technician performed preventative maintenance on washing machine	0.00	\$0.00	0.00	\$269.77	1045205026
2/13	Chief Truck	Replaced gasket weather stipping	0.00	\$0.00	0.00	\$262.39	1045205017
2/20	Station 1	Repair made to faulty fire alarm manual pull station	0.00	\$0.00	0.00	\$100.00	1045205026
2/27	Station 1	Purchased radiator cap for generator on roof of Station	0.50	\$27.90	0.00	\$0.00	1045205026
3/2	Tower 1002	Removed and replaced steering assist cylinder	0.00	\$0.00	0.50	\$1,599.36	1045205017
3/2	Station 1	Replaced failed condenser fan	0.00	\$0.00	0.00	\$338.00	1045205026
3/5	Truck 1001	Purchased oil drip tray	0.50	\$134.84	0.00	\$0.00	1045205017
3/5	Station 1 and Station 2	Purchased Simple Green	0.50	\$54.46	0.00	\$0.00	1045205044
3/5	Station 1	Removed test plug from 3rd floor and installed new clean-out cap	0.00	\$0.00	0.00	\$525.00	1045205026
3/9	Station 2	Removed and replaced 5 roof top exhaust vents and flanges. Removed and replaced two 3 inch pipe boots on roof	0.00	\$0.00	0.00	\$1,245.00	1045205026
3/12	Station 1	Pulled toilet, ran sewer cables into the sewer line, and replaced spud for same toilet	0.00	\$0.00	0.00	\$255.00	1045205026
3/12	Engine 1001	Towed apparatus from Station 1 to Columbia	0.00	\$0.00	0.00	\$675.00	1045205017
3/14	Rescue 1002 and Rescue 1003	adapters for watercraft trailers	0.50	\$40.31	0.00	\$0.00	1045205017
3/14	Engine 1002	Replaced starter	0.00_	\$0.00	5.50	\$872.66	1045205017
3/14	Station 1	Replaced ice machine water filter and cleaned unit	0.00	\$0.00	0.00	\$106.25	1045205026
3/14	Engine 1001	EGR pressure differential sensor intake removed and cleaned, removed and replaced batteries, Installed drive shaft, and steam cleaned engine	0.00	\$0.00	0.00	\$1,937.94	1045205017

Isle of Palms Fire Department Maintenance Report March 2018

			Dept.		Outside		
Date	Unit/Station	Description	Man-Hrs.	Cost	Man-Hrs.	Cost	Account
3/14	Station 1	Purchased plastic for covering office furniture	0.50	\$5.17	0.00	\$0.00	1045205026
3/15	Station 1	Purchased bulbs for lobby light fixtures	0.00	\$31.92	0.00	\$0.00	1045205026
3/17	Truck 1001 and Tower 1002	Purchased hydraulic oil	0.50	\$43.59	0.00	\$0.00	1045205017
3/19	Station 1	Purchased bulbs for exterior light fixtures	0.50	\$62.78	0.00	\$0.00	1045205026
3/20	Cutter's Edge saws	Replaced air filters, spark plugs, and fuel caps.	0.00	\$0.00	0.00	\$410.21	1045205027
3/23	Station 1	Repaired leak on flush valve for lobby toilet	0.00	\$0.00	0.00	\$61.00	1045205026
3/24	Boat 1014	Purchased parts for axle	1.00	\$95.85	0.00	\$0.00	1045205017
3/26	Boat 1014	Boat trailer repair	0.00	\$0.00	0.00	\$106.82	1045205017
	<u></u>		4.50	\$496.82	6.00	\$9,085.17	

Isle of Palms Fire Department Personnel Report March 2018

03/13/2018	Nicole Chapleau began her employment as a full-time Firefighter.
03/15/2018	Battalion Chief Hathaway attended the Charleston County LE meeting held in Charleston.
03/20/2018	Joseph Teague requested to change his employment status from full-time to part-time.
03/22/2018	Chris Rousse passed the Engineer's exam and was promoted to the rank of Fire Engineer.
03/23/2018	Engineer Puckhaber conducted a CPR/AED certification course for members of the United States Coast Guard.

Isle of Palms Fire Department Volunteer Activity Report March 2018

INDIVIDUAL	DATE	EVENT	
Nestler	3/3/2018	Emergency Call at 3005 Cameron Boulevard (Fire Alarm)	
Nestler	3/7/2018	Stand-By Assignment at Station 2	
Nestler	3/17/2018	Emergency Call at 10 Duck Lane (Structure Fire)	
Nestler	3/23/2018	Special Assignment (Pick up Boat 1017)	
Nestler	3/24/2018	Emergency Call at Breach Inlet (Watercraft in Distress)	
Nestler	3/25/2018	Emergency Call at 67 Grand Pavilion (Structure Fire)	
Nestler	3/25/2018	Emergency Call at 24 26th Avenue (EMS Assist)	

Isle of Palms Fire Department Public Relations Report March 2018

03/01/2018	Battalion Chief Smith and Engineer Heyward conducted a station tour at Fire Station No. 1 for two (2) adults and two (2) children who were visiting from Indiana.
03/19/2018	Engineer Heyward and Firefighter Sezginalp replaced batteries in a smoke detector for an Island resident on Sandshell Court.
03/24/2018	Engineer Mello conducted a station tour at Station No. 1 for two adults and two children visiting the Island from Ohio.
03/27/2018	Engineer Mello and Firefighter Crisp assisted an Island resident on Charleston Boulevard with troubleshooting issues concerning their alarm system.
03/28/2018	Engineer Heyward conducted a station tour at Station No. 1 for two adults and two children visiting the Island from Minnesota.
03/28/2018	Engineer Heyward conducted a station tour at Station No. 1 for two adults and three children visiting the Island from Virginia.
03/28/2018	Engineer Heyward conducted a station tour at Station No. 1 for two adults and two children visiting the Island from Washington D.C.
03/28/2018	Engineer Lawrence and Engineer Rousse assisted an Island resident on 11th Avenue with concerns of carbon monoxide possibly in the home due to an automobile running in the garage. Air quality was measured with a gas detector.
03/28/2018	Engineer Lawrence and Engineer Rousse stopped in front of the Villages Building B to allow two adults and two children visiting from Charlotte to see the fire truck.

Isle of Palms Fire Department Special Operations Vehicle Usage Log


March 2018

DATE	UNIT	DESCRIPTION OF EVENT	DATE	UNIT	DESCRIPTION OF EVENT
3/1/18	Rescue 1005	Water Mission	3/10/18	Rescue 1005	Search
3/1/18	Rescue 1006	Water Mission	3/24/18	Rescue 1005	Water Mission
3/1/18	Jet-Ski 1001	Water Mission	3/24/18	Jet-Ski 1001	Water Mission
3/10/18	Rescue 1004	Search	3/29/18	Rescue 1004	Water Mission

Rescue 1004-Kawasaki Rescue 1005-Kawasaki Rescue 1006-Gator Boat 1020-Pioneer **Boat 1014-Achilles** Boat 1017-Flat Bottom Boat 1012-Avon Jet Ski 1001 -Sea Doo Jet Ski 1002 -Sea Doo

Pay Period Ending	3/12/2018	Battalion Chiefs	Captains	Engineers	Firefighters	Total
Training				2		2
Emergency Calls						
Mutual Aid Search						
Vacant Position					72	72
Cover Annual Leave				48.25	24	72.25
Cover Sick Leave				128.25	24	152.25
Anticipated Overtime		23.25	7.25	53.75	70.25	154.5
Meetings						
Change Over				1.75	1.75	3.5
Maintenance						
Reports						
Special Event						
Meetings			1.5			1.5
TOTALS		23.25	8.75	234	192	458

Pay Period Ending	3/26/2018	Battalion Chiefs	Captains	Engineers	Firefighters	Total
Training				30.75		30.75
Emergency Calls						
Mutual Aid Search					:	
Vacant Position				48.5	77.25	125.75
Cover Annual Leave				103	48.5	151.5
Cover Sick Leave		24	5.5	60.5	24	114
Anticipated Overtime	-	27.5	21.25	74.5	67.55	190.8
Meetings						
Change Over						
Maintenance				4		4
Reports						
Specail Event			6	i	1	7
Christmas Lights		5				5
Meetings						
TOTALS		56.5	32.75	321.25	218.3	628.8



Monthly Report

March

2018

<u>index</u>	<u>Page</u>
Synopsis	1-5
Communications Report	6
Traffic Review	7
Connector	8
Yearly Offense Type Comparison Report	9
Arrest Summary & Property Values Report	10
Primary UCR Code Arrest Summary	11
Animal Control Report	12
Criminal investigations Report	13
Training Report	14
Overtime Report	15
Livability Report	16



ISLE OF PALMS POLICE DEPARTMENT

THOMAS E. BUCKHANNON, III CHIEF OF POLICE

30 JC LONG BOULEVARD
POST OFFICE DRAWER 508
ISLE OF PALMS, SOUTH CAROLINA 29451
PHONE (843) 886-6522 FAX (843) 886-8527
www.iop.net

To: MAYOR CARROLL, CITY COUNCIL and ADMINISTRATOR TUCKER

Subject: MONTHLY REPORT MARCH 2018

Date: April 2, 2018

The following is a synopsis of some of the activities of the Isle of Palms Police Department during the month of March.

Saturday, March 3

Driving Under Suspension - 21st Avenue / Waterway Boulevard

An officer stopped a vehicle for a seatbelt violation. Upon contacting the driver, it was determined that the driver's license was suspended for failure to maintain insurance. The driver was issued citations for the seatbelt violation, no proof of insurance, and driving under suspension with a court date in the Isle of Palms Municipal Court.

Narcotics Violation - 1100 Block Ocean Boulevard

Officers went to a local restaurant to locate an employee with whom our Department had five (5) active arrest warrants. The officers were able to locate the subject, serve the warrants and place him under arrest. During a search of his person incident to the arrest, officers found approximately 4 grams of cocaine and 1 gram of marijuana. Officers obtained an additional arrest warrant for the cocaine and issued a citation for the marijuana. The subject was transported to the Al Cannon Detention Center.

<u>Traffic Offense / Simple Possession of Marijuana</u> – 39th Avenue / Palm Boulevard

An officer stopped a vehicle for an equipment violation. Upon contacting the driver, the officer could smell a strong odor of marijuana emitting from the vehicle. When asked, the driver admitted to having the marijuana in the trunk of this vehicle. The driver was arrested and issued a citation for simple possession of marijuana with a court date in the Isle of Palms Municipal Court. The officer recovered approximately 14 grams of marijuana, along with various drug paraphernalia items that were logged into evidence.

Sunday, March 4

Burglary - Ocean Park Court

A victim reported that an unknown person stole household items from the owner's closet of their rental property. The victim indicated that they had a construction company completing renovations during the time the items were possibly stolen. The officer noted that there were pry marks on the owner's closet door. The approximate value of the items stolen is \$950. This case has been assigned to CID for further investigation.

Monday, March 5

<u>Driving Under Suspension</u> – Palm Boulevard / 3rd Avenue

An officer on night shift patrol observed a suspicious vehicle sitting in front of a home with its lights on and upon checking the vehicle license plate, determined that it was suspended for cancellation of insurance. As the vehicle drove away, the officer conducted a traffic stop for the vehicle license violation. Contact with the driver determined that he was an Uber driver and that his driver's license was suspended for cancellation of insurance. The driver was issued a citation for driving under suspension with a court date in the Isle of Palms Municipal Court.

Tuesday, March 6

<u>Driving Under Suspension</u> – Palm Boulevard / 51st Avenue

An officer stopped a vehicle for an equipment violation. Contact with the driver determined that his driver's license was suspended for not paying his reinstatement fees to SCDMV. The driver was issued a citation for driving under the influence with a court date in the Isle of Palms Municipal Court.

Friday, March 9

Sexual Assault - 700 Block Carolina Boulevard

A victim reported that while in town, she met a male subject who was also in town visiting. At some point, after the both subjects consumed alcohol, they returned to the residence where the male subject was staying. After the victim returned to her home out of state, she reported that she had been sexually assaulted. This case has been assigned to CID for further investigation.

Saturday, March 10

Simple Possession of Marijuana - Ocean Boulevard / Pavilion Drive

An officer while on patrol during night shift observed subjects sitting inside a vehicle and got to ensure everything was okay with the individuals. While speaking with them, the officer observed a strong odor of marijuana emitting from the vehicle. The owner of the vehicle admitted to having marijuana in his vehicle. The officer recovered approximately 1 gram of marijuana, which was logged into evidence. The owner of the vehicle was issued a citation with a court date in the Isle of Palms Municipal Court.

Monday, March 12

Theft from Buildings - Sandcrab Court

A victim reported that she evicted a couple who had been staying in her rental property. Upon having the property manager check the residence after they had left, it was discovered that the couple had taken several pieces of furniture that belonged to the victim. In addition to the furniture, the victim had given the couple money to make upgrades to the kitchen cabinets, which had not been done, but the check had been deposited. The approximate value of the items and monies stolen from the victim is \$8,800. This case has been assigned to CID for further investigation.

Wednesday, March 14

Disorderly Conduct - 7000 Block Palmetto Drive

Officers responded to a 9-1-1 call where a male subject reported that someone was trying to kill him. Upon their arrival, officers were not able to immediately identify the location of the subject calling due to misinformation from him. Officers were able to locate the subject and during their interaction with him it was evident he was under the influence and would not comply with their instructions. The subject increasingly became more aggressive and as officers attempted to detain the subject, he became combative, with officers having to deploy their Taser to finally get the subject into handcuffs. The subject was charged with disorderly conduct and admitted to eating "gummies with marijuana" and drinking. The subject was transported to a local hospital due to his extreme behavior.

<u>Driving Under Suspension</u> – Cameron Boulevard / 24th Avenue

An officer stopped a vehicle for an expired vehicle registration. Contact with the driver determined that her driver's license was suspended for non-payment of a citation from November 2017. The driver was issued citations for driving under suspension and expired vehicle registration with a court date in the Isle of Palms Municipal Court.

Friday, March 16

<u>Driving Under Suspension</u> – Palm Boulevard / 5th Avenue

An officer stopped a vehicle for passing on the double yellow line. Contact with the driver determined that his driver's license was suspended for failure to maintain insurance. The driver was issued a citation for driving under suspension with a court date in the Isle of Palms Municipal Court.

<u>Traffic Stop / Warrant Arrest</u> – Palmetto Drive / Oyster Row

An officer stopped a vehicle for speeding, 37MPH in a posted 25MPH speed zone. Contact with the driver determined that he had an active arrest warrant for contempt of court / narcotics violation with Charleston County Sheriff's Office. The warrant was confirmed, the subject was arrested and released to a Deputy with the Sheriff's Office.

<u>Disorderly Conduct</u> – Fairway Village Lane

An officer on night shift patrol observed a vehicle that was running, but left unattended. A male subject was located and denied ownership of the vehicle, but while the officer was speaking with him, determined that he was very intoxicated. The subject walked away and entered a residence, which was determined to be where he had been working as a caterer. The subject continued to be uncooperative with the officer who was trying to get him home safely. The subject was ultimately arrested for disorderly conduct and transported to the Al Cannon Detention Center.

Sunday, March 18

<u>Driving Under the Influence</u> – IOP Connector

An officer stopped a vehicle for multiple moving violations. Contact with the driver determined that he was possibly under the influence. When asked how much he had to drink, the driver replied, "not much at all." The officer asked the driver to complete the Standardized Field Sobriety Tests and upon completion was placed under arrest. The driver was transported to the Al Cannon Detention for Datamaster testing, where the driver refused to provide a breath sample. The driver was lodged in the Detention Center.

Wednesday, March 21

Warrant Arrest - 1000 Block Ocean Boulevard

Officers responded to a report of a suspicious person at a local hotel. Officers located the subject who said that he had checked out of the hotel in the morning and had been waiting on his ride all day. A check of the subject's information through NCIC found that he had an outstanding arrest warrant with Berkeley County Sheriff's Office for unpaid child support. The subject was arrested and transferred to Berkeley County Sheriff's Deputy. The subject was placed on trespass notice from the local hotel.

Saturday, March 24

Simple Possession of Marijuana - Ocean Boulevard / JC Long Boulevard

An officer on night shift observed subjects sitting in a parking space and got out to check their status, noticing the driver slumped over sleeping. Contact with the occupants found that there was a strong odor of marijuana emitting from inside the vehicle. A search of the vehicle discovered approximately .9 grams of marijuana in the pocket of one of the occupants, who was issued a citation with a court date in the Isle of Palms Municipal Court.

Sunday, March 25

Narcotics Violation - Ocean Boulevard / Pavilion Drive

An officer on night shift observed subjects sitting in a parking space with the motor running and the passenger appeared to be slumped over. The officer got out to check on their status and saw on the back seat an open bottle of vodka and could smell the odor of marijuana emitting from the vehicle. A search of the vehicle and subjects found 18.10 grams of methamphetamine, .7 grams of marijuana and drug paraphernalia. The occupants were arrested and charged with simple possession of marijuana, unlawful possession of drug paraphernalia, unlawful possession of broken seal on liquor bottle, and trafficking methamphetamine. Both subjects were transported to the Al Cannon Detention Center. It should be noted that the next day a delayed NCIC hit was received on one of the occupants for strong armed robbery out of York County. We contacted them to advise that the subject was lodged in the Detention Center. York County advised that he was a known gang member with the Folk Nation and was violent and dangerous.

Medical Assist / Overdose - 26th Avenue

Officers responded to a report of a subject who had possibly overdosed. Officers determined that the subject was locked in the bathroom and was not responsive. Officers forced entry and found the subject unresponsive on the floor and allowed IOPFD and CCEMS to begin medical attention. The subject was pronounced deceased and the coroner's office was notified to respond. CID was called out to assist and obtained a search warrant, where they located drug paraphernalia and what is believed to be heroine, but will be confirmed after laboratory testing.

Disorderly Conduct – JC Long Boulevard

An officer responded to a collision that had occurred on private property where the vehicle struck a tree and then left the area. After approximately 30 minutes, the officer was able to locate the subjects involved based on witness descriptions at a local establishment. The female subject admitted to driving the vehicle and appeared to be under the influence. Due to the elapsed time, she was arrested for leaving the scene of an accident and public intoxication. She was transported to the Al Cannon Detention Center. The male subject, who had been in the car with her, initially denied knowing her and

refused to cooperate when asked for identification was issued a citation for hindering with a court date in the Isle of Palms Municipal Court.

Tuesday, March 27

<u>Driving Under Suspension</u> – Palm Boulevard / 28th Avenue

An officer stopped a vehicle for having an expired vehicle license plate. Contact with the driver found that the driver's license was also suspended and that he had two unpaid traffic citations. The driver was issued citations for driving under suspension, failure to pay citation – 2 counts, and expired vehicle license with a court date in the Isle of Palms Municipal Court.

Wednesday, March 28

Grand Larceny - 3700 Block Cameron Boulevard

A victim reported that he had taken his watch off while cleaning around the pool pump, left it sitting on the table and went to lunch. When he returned, the watch was missing and he was able to provide information on a suspect. The approximate value of the stolen watch is \$12,000. This case has been assigned to CID for further investigation.

Saturday, March 31

Simple Possession of Marijuana - 12th Avenue / Palm Boulevard

An officer stopped a vehicle for an equipment violation. During contact with the driver, the officer smelled a strong odor of marijuana emitting from within the vehicle. When asked, the driver admitted to having marijuana and drug paraphernalia in the center console, along with his handgun for which he possessed a valid concealed weapons permit. The officer seized approximately 1.6 grams of marijuana and the paraphernalia. The driver was issued citations for simple possession of marijuana and unlawful possession of drug paraphernalia with a court date in the Isle of Palms Municipal Court.

Community Service Activities / Notable Mentions

During the month of March 2018, Officers issued one hundred four (104) "Property Security Check Notices" and twenty-three (23) "You Could Have Been a Victim of a Crime" notices.

March 3 – FTO James Taylor assisted a citizen from Walterboro, SC with the installation, inspection and education of a child safety seat.

March 3 – FTO James Taylor assisted a citizen from Charlotte, NC with the installation, inspection and education of a child safety seat.

March 7 – Ptl Thomas Molino assisted with the Keenagers monthly meeting at the IOP Recreation Department.

March 15 – Ptl Thomas Molino and Detective Louise Hardy participated in reading buddies with our Cops & Kids program at the IOP Recreation Department.

March 31 – FTO Dylan Reynolds assisted a citizen from Mount Pleasant, SC with the installation, inspection and education of a child safety seat.

Isle of Palms Police Department MARCH 2018

During the month MARCH 2018, the Consolidated Dispatch Center received and dispatched 4339 calls for service to the four (4) public safety agencies of Isle of Palms and Sullivan's Island, and the National Park Service. The following is a breakdown of activity by department.

	IOPPD	<u>IOPFD</u>	SIPD	SIFD	<u>NPS</u>	TOTALS
MARCH 2018	3963	56	296	24	0	4339
MARCH 2017	3452	58	496	20	0	4026
Percentage Change	15%	-3%	-40%	20%	0%	8%
Year to Date 2018	11276	146	1052	91	0	12565
Year to Date 2017	10471	150	1983	68	0	12672
Percentage Change	8%	-3%	-47%	34%	0%	-1%
Patrol Zones	<u>Patrol</u> <u>Requests</u>	Officer Initiated Calls & Registration Checks	Service	Calls	<u>Total S</u>	Services
Tract 1: Breach Inlet to 10th Ave	426	4	24	6	676	
Tract 2: Ocean Blvd to JC Long to 14th Ave	229	1	58		288	
Tract 3:: 10th Ave North to 21st Ave South	761	26	227		1014	
Tract 4: 21st Ave North to 31st Ave South	315	6	184		505	
Tract 5: 31st Ave North to 41st Ave South	210	6	13	5	351	
Tract 6: Forest Trail	17	0	ε		23	
Tract 7: 41st Ave North to 57th Ave	539	6	15	0	6	95
Tract 8: Wild Dunes	61	0	7:	3	1	34
Tract 9: IOP Connector	122	13	25		1	60
Tract 10: County Park	41	1	4		4	16
Tract 99: Off Island	8	1	62		71	
Totals:	2729	64	11	70	39	963



Isle of Palms Police Department Monthly Traffic Review



MARCH 2018

Traffic Enforcement

Traffic Stops for Current Month	Traffic Stops Previous Month	Percentage Change
429	360	19%

	MARCH	MARCH	Percentage	Year To Date	Year To Date	Percentage
	2018	2017	Change	2018	2017	Change
Traffic Stops	429	250	72%	1114	747	49%
Traffic Stops w/Tickets	178	36	394%	321	127	153%
% Traffic Stops w/Tickets	41%	14%	27%	29%	17%	12%

Traffic Collisions

	MARCH	MARCH	Percentage	Year To Date	Year To Date	Percentage
	2018	2017	Change	2018	2017	Change
Traffic Collisions	5	3	67%	13	12	8%

Officer Activity

	MARCH	MARCH	Percentage	Year To Date	Year To Date	Percentage
	2018	2017	Change	2018	2017	Change
DUI Tickets	1	1	0%	3	8	-63%
DUS Tickets	7	4	75%	19	8	138%
Speeding Tickets	114	5	2180%	147	27	444%
Other Traffic Tickets	81	24	238%	198	77	157%
Non Traffic Tickets	17	5	240%	38	35	9%
Parking Tickets	386	177	118%	429	188	128%
Littering Tickets	0	0	0%	0	0	0%
City Tickets	17	6	183%	32	23	39%
Warning Tickets	256	208	23%	807	556	45%

Isle of Palms Police Department Connector Calls for Service MARCH 2018

The Isle of Palms Police Department has responded to or initiated 160 calls, involving 700.69 minutes, or 11.68 man hours for the month of March 2018. The following breaks down the type, number and time element of each call on the connector.

·	Calls MARCH	Calls Year to Date	Arrests MARCH	Arrests Year to Date	Minutes MARCH	Minutes Year to Date	Avg. Minutes MARCH	Avg. Minutes Year To Date
Accidents	1	3	0	0	61,23	188,80	61	63
Traffic Stops with Tickets	2	7	0	3	22.38	176,31	11	25
Traffic Stops without Tickets	13	29	0	0	111,20	347.65	9	12
Citizen Assists	5	30	0	0	43.44	260.04	9	9
Assist Other Dept	1	2	0	0	1.14	2,31	1	1
Miscellaneous	138	408	0	0	461.30	1424.92	3	3
Totals	160	479	0	3	700.69	2400.03	4	5
MARCH 2017	100	331	1	3	622.34	2325.10	6	7

Isle of Palms Police Department - Offense Type Comparison MARCH 2018

OFFENSE TYPE	<u>Jan-18</u>	Feb-18	<u>Mar-18</u>	<u>Apr-18</u>	<u>May-18</u>	<u>Jun-18</u>	<u>Jul-18</u>	<u>Aug-18</u>	Sep-18	Oct-18	Nov-18	Dec-18	YTD	PREVIOUS YTD	% CHANGE
11A FORCIBLE RAPE	0	Ö	1										1	0	100%
11D LEWD ACT ON A MINOR	0	0	1	L									1	0	100%
13A AGGRAVATED ASSAULT	0	0	0						L				0	0	0%
13B CRIMINAL DOMESTIC VIOLENCE	0	1	0										1	1	0%
13B SIMPLE ASSAULT	2	1	1						1				4	5	-20%
13C INTIMIDATION	0	1	0										1	0	100%
23C SHOPLIFTING	0	0	0										0	1	-100%
23D THEFT FROM BUILDINGS	1	1	1					i					3	3	0%
23F THEFT FROM MOTOR VEHICLE	3	0	0										3	1	200%
23G THEFT OF MOTOR VEHICLE PARTS	0	0	0		i								0	0	0%
23H BREACH OF TRUST	0	0	0									i	0	0	0%
23H ALL OTHER LARCENY	2	1	1		1	i							4	11	-64%
26A FALSE PRETENSE / SWINDLE	1	2	0										3	3	0%
26B FRAUD CREDIT CARD / ATM	2	0	0					 					2	1	100%
26B FRAUD / IDENTITY THEFT	1	0	1		1				i				2	1	100%
26C IMPERSONATION	0	0	1	 	<u> </u>	 							1	1	0%
26E WIRE/COMPUTER/OTHER MANIPULATION	0	0	0	 	1								0	0	0%
35A DRUG/NARCOTICS VIOLATIONS	0	0	2						 		 		2	3	-33%
35A SIMPLE POSSESSION OF MARIJUANA	4	3	4									 	11	7	57%
35B DRUG EQUIPMENT VIOLATIONS	1	0	- 1	 	 	-	 	1	1	 	 		2	2	0%
36C CRIMINAL SEXUAL CONDUCT WITH MINOR	0	0	0	 		-							0	0	0%
36C INDECENT EXPOSURE	0	0	0			-	-					-	0	0	0%
The state of the s	1	0	3			-	 	 					4	0	400%
90C DISORDERLY CONDUCT 90D DRIVING UNDER THE INFLUENCE	0	2	1	 									3	7	-57%
	0	0	0			-							0	6	0%
90E PUBLIC DRUNKENNESS	1	0	0	-	-	-						-	1	0	100%
90F FAMILY OFFENSES/NONVIOLENT	0	0	0	-	-				-				0	2	-100%
90G LIQUOR LAW VIOLATIONS		0	0	-		 			-				0	1	-100%
90G OPEN CONTAINER	0	0	0							 			1	2	-50%
90G UNDERAGE POSSESSION OF ALCOHOL							-				-		0	0	-50%
90I RUNAWAY	0	0	0		-	-					_	_	5	7	-29%
90J TRESPASS OF REAL PROPERTY	1	2	2	-		ļ. —	 				_	_	13	10	30%
90M OTHER AGENCIES	3	7	3		-			-	-				_	-	
90N RESISTING ARREST	0	0	0	ļ 	-			1				-	0	0	0%
90Z ALL OTHER OFFENSES	2	0	0										2	0	200%
91A ALARM	26	18	21			_							65	68	-4%
91C COMMUNITY SERVICE	1_1_	3	5			ļ .			-				9	15	-40%
91F DOMESTIC DISPUTE	= 1	1	0						ļ			ļ	2	5	-60%
91L LIVABILITY OFFENSE	50	57	55						ļ				162	73	122%
91N NOISE ORDINANCE VIOLATION	- 11	7	11	l	1		İ				ļ		29	22	32%
91T TRAFFIC OFFENSE	5	11	14				1						30	10	200%
91W WARRANT ARREST	0	0	2						T		Ī	T	2	1	100%
120 ROBBERY	0	0	0			1							0	0	0%
210 EXTORTION/BLACKMAIL	0	0	0										0	0	0%
220 BURGLARY/BREAKING & ENTERING	0	2	1	1		1	Ì	İ	1	Ì	Î	Ì	3	4	-25%
240 MOTOR VEHICLE THEFT	0	0	0	1		1	İ	İ		1	Ì		0	0	0%
250 POSSESSION OF FALSE DRIVERS LICENSE	0	0	0					1			İ	i	0	1	-100%
280 STOLEN PROPERTY OFFENSE	0	1 1	0	1	1				i				1	0	100%
290 DESTRUCTIVE/DAMAGE/VANDALISM	2	2	0	1		 	1	1					4	5	-20%
520 WEAPON LAW VIOLATIONS	1	0	0	†	1	†	1	†	1	T		 	1	0	100%
753 OBSCENE/HARASSING PHONE CALLS	2	1	1	1	1		1				1		4	2	100%
1979 MISSING PERSON	0	Ö	Ò			1	1		1	†	1	 	0	0	0%
980 SUICIDE- ACTUAL OR ATTEMPTED	1	0	Ö	1	1			 					1	1	0%
NCR NON CRIMINAL REPORTS	17	29	31		+	†	 	1	 				77	78	-1%
TOTAL	143	153	164	0	0	0	0	1 0	0	D	0	0	460	354	30%

Isle of Palms Police Department MARCH 2018

ARREST SUMMARY

Туре		MAF	RCH 2018			Tota	al 2018			MAR	CH 2017			Tot	al 2017	
Adults	Male	16	Female	3	Male	28	Female	12	Male	9	Female	5	Male	25	Female	8
Juveniles	Male	0	Female	0	Male	0	Female	0	Male	0	Female	0	Male	0	Female	0
Narc-Adults	Male	7	Female	1	Male	13	Female	3	Male	0	Female	0	Male	8	Female	5_
Narc-Juveniles	Male	0	Female	0	Male	0	Female	0	Male	0	Female	0	Male	0	Female	0
TOTALS:	Male	23	Female	4	Male	41	Female	15	Male	9	Female	5	Male	33	Female	13

PROPERTY VALUES REPORTED

Туре	MARCH 2018	Total 2018	MARCH 2017	Total 2017
Burglary Stolen	\$950.00	\$2,350.00	\$950.00	\$2,510.00
Larceny Stolen	\$12,000.00	\$12,629.00	\$1,951.00	\$139,536.00
Criminal Damage	\$0.00	\$3,350.00	\$250.00	\$3,100.00
MVT Stolen or Breach of Trust	\$0.00	\$0.00	\$4,000.00	\$4,000.00
Robbery Stolen	\$0.00	\$0.00	\$0.00	\$0.00
Burglary Recovered	\$0.00	\$0.00	\$200.00	\$200,00
Larceny Recovered	\$0.00	\$910.00	\$1,530.00	\$131,053.00
Criminal Damage Recovered	\$0.00	\$0.00	\$0.00	\$0,00
MVT Recovered	\$0.00	\$0.00	\$4,000.00	\$4,000.00
Robbery Recovered	\$0.00	\$0.00	\$0.00	\$0,00
Total Stolen	\$12,950.00	\$14,979.00	\$6,901.00	\$146,046.00
Total Recovered	\$0.00	\$910.00	\$5,730.00	\$135,253.00
Total Seized	\$0.00	\$0.00	\$0.00	\$0.00

			MA	RCH:	ንበ4 🔉								
	Male	Male	Male American	Male	Male	Female	Female	Female	Female	Female	Male	Female	
× .	White	Black	Indian	Asian	Other	White	Black	American Indian	Asian	Other	Total	Total	Total
13A AGGRAVATED ASSAULT	0	0	0	0	0	0	0	0	0	0	0	0	0
13B CRIMINAL DOMESTIC VIOLENCE	0	0	0	0	0	0	_ 0	0	0	0	0	0	0
13B SIMPLE ASSAULT	0	0	0	0	0	0	0	0	0	0	0	0	0
13C INTIMIDATION	0	0	0	0	0	0	0	0	0	0	0	0	0
23C SHOPLIFTING	0	0	0	0	0	0	0	0	0	0	0	0	0
23D THEFT FROM BUILDINGS	0	. 0	0	0	0	0	0	0	0	0	0	0	0
23F THEFT FROM MOTOR VEHICLE	0	0	0	0	0	0	0	0	0	0	0	0	0
23G THEFT OF MOTOR VEHICLE PARTS	0	0	0	0	0	0	0	0	0	0	_ 0	0	0
23H BREACH OF TRUST	0	0	0	0	0	0	0	0	0	0	0	0	0
23H GRAND LARCENY	0	0	0	0	0	0	0	0	0	0	0	0	0
23H PETIT LARCENY	0	0	0	0	0	0	0	0	0	0	0	0	0
26A FALSE PRETENSE/SWINDLE/CONFIDENCE	0	0	0	0	0	0	0	0	0	0	0	0	0
26B FRAUD CREDIT CARD / ATM	0	0	0	0	0	0	0	0	0	0	0	0	0
26B FRAUD / IDENTITY THEFT	0	0	0	0	0	0	0	0	0	0	0	0	0
26C IMPERSONATION	0	0	0	0	0	0	0	0	0	0	0	0	0
35A DRUG/NARCOTIC VIOLATIONS	1	1	0	0	0	1	0	0	0	0	2	1	3
35A SIMPLE POSSESSION OF MARIJUANA	2	1	0	0	1	0	0	0	0	0	4	0	4
35B DRUG EQUIPMENT VIOLATIONS	1	0	0	0	0	0	0	0	0	0	1	0	1
36C SEXUAL EXPOSURE	0	0	0	0	0	0	0	0	0	0	0	0	0
90C DISORDERLY CONDUCT	1	1	0	0	0	1	0	0	0	0	2	1	3
90D DRIVING UNDER THE INFLUENCE	1	0	0	0	0	ō	0	0	0	0	1	0	1
90E PUBLIC DRUNKENNESS	0	0	0	0	0	0	0	0	0	0	0	0	0
90F FAMILY OFFENSES/NONVIOLENT	0	0	0	0	0	0	0	0	0	0	0	0	0
90G LIQUOR LAW VIOLATIONS	0	0	0	0	0	0	0	0	0	0	0	0	0
90G OPEN CONTAINER	0	0	0	0	0	0	0	0	0	0	0	0	0
90G UNDERAGE POSSESSION OF ALCOHOL	0	0	0	0	0	0	0	0	0	0	0	0	0
90J TRESPASS OF REAL PROPERTY	0	0	0	0	0	0	0	0	0	0	0	0	0
90M OTHER AGENCIES	0	0	0	0	0	0	0	0	0	0	0	0	0
90N RESISTING ARREST	0	0	0	0	0	0	0	0	0	0	0	0	0
90Z ALL OTHER OFFENSES	0	0	0	0	0	0	0	0	0	0	0	0	0
91L LIVABILITY OFFENSE	0	0	0	0	0	0	0	0	0	0	0	0	0
91N NOISE ORDINANCE VIOLATION	0	0	0	0	0	0	0	0	0	0	0	0	0
91T TRAFFIC OFFENSE	8	2	0	0	1	1	0	0	0	1	11	2	13
91W WARRANT ARREST	1	1	0	0	0	0	0	0	0	0	2	0	2
120 ROBBERY	0	0	0	0	0	0	0	0	0	0	0	0	0
220 BURGLARY/BREAKING & ENTERING	0	0	0	0	0	0	0	0	0	0	0	0	0
240 MOTOR VEHICLE THEFT	0	0	0	0	0	0	0	0	0	0	0	0	0
250 POSSESSION OF FALSE DRIVERS LICENSE	0	0	0	0	0	0	0	0	0	0	0	0	0
280 STOLEN PROPERTY OFFENSES	0	0	0	0	0	0	0	0	0	0	0	0	0
290 DESTRUCTIVE / DAMAGE/VANDALISM	0	0	0	0	0	0	0	0	0	0	0	0	0
520 WEAPON LAW VIOLATIONS	0	0	0	0	0	0	0	0	0	0	0	0	0
753 OBSCENE / HARRASSING PHONE CALLS	0	0	0	. 0	0	0	_ 0	0	0	0	0	0	0

TOTAL:

Isle of Palms Police Department Animal Control Report MARCH 2018

	MARCH 2018	2018	MARCH 2017	2017
	Monthly	Yearly	Monthly	Yearly
	Total	Total	Total	Total
Citations	7	13	1	12
Warning Tickets	0	0	0	0
Animals Secured	12	33	14	45
Dogs	10	28	9	32
Cats	1	2	0	0
Raccoons	0	0	0	0
Other*	1	3	5	13
Released to: (Owner, other)	11	31	11	36
Transported to Shuler Vet	0	0	0	0
Transported to Other Vets	0	1	3	9
Transported to SPCA	0	0	0	0
Injured Animals	0	0	5	13
Trapped Animals	1	1	0	0
Cats	0	0	0	0
Raccoons	0	0	0	0
Other **	0	0	0	0
Dead Animals Removed	48	138	44	133
Traps Set	10	10	0	0
Kennel Fees	\$28.00	\$42.00	\$0.00	\$21.00

^{* 1}Coyote by Critter Control



Isle of Palms Police Department



Criminal Investigations Division Monthly Report

March 2018

CASES ASSIGNED TO INVESTIGATORS

Cases Assigned: 7	Investigations Carried Over: 11
Cases Closed: 5	Investigations Continuing: 13

BREAKDOWN OF INVESTIGATION CLEARANCE

Cleared by Arrest: 1	Exceptionally Cleared: 0
Unfounded: 0	Administratively Closed: 4

^{**}Incident / Investigation Status Indicators (CALEA 42.1.3)**

Administrative:

- -CID members attended Compstat, CID Review and Roll Call Briefing with Squads
- -Det. Sgt. Baldrick covered 52 hours as Patrol Supervisor. Additionally, Detectives Forsythe and Hardy worked a combines 102 hours on Patrol.
- -CID personnel attended training for Hazmat Exposure, NARCAN, Fair and Impartial Policing and Investigations.
- -Det. Hardy, Det. Tarr and Det. Sgt. Baldrick assisted the Recreation Dept. Staff with stuffing bags for the Easter Egg Hunt
- -Det. Hardy attended Kids and Cops, as well as the Egg Hunt.

Court Proceedings:

- -Preliminary Hearings 2
- -Grand Jury 1
- -Municipal Court 2

Victim Services:

Victim Advocate Det. Tarr sent out 8 Victim Letters during the month of March

CID Call Outs:

Det. Tarr responded to a reported sexual assault on March 11, and Det. Sgt. Baldrick responded, along with Det. Forsythe, to a suspicious death on March 25.

[&]quot;Active" - The case is assigned to an investigator and investigative efforts are active and ongoing.

[&]quot;Cleared by Arrest" - (Closed) The case has been cleared by the arrest of the affender(s)

[&]quot;Unfounded" - The offense described did not occur or occurred in another jurisdiction.

[&]quot;Exceptionally Cleared" — (Closed) The case has been cleared due to offender death, lack of prosecution, denied extradition, victim declining prosecution, or offender was a juvenile (no custody).

[&]quot;Administratively Closed" - (Non-criminal incident or investigation suspended) All available leads have been exhausted, but the case has not been brought to a conclusion, and investigative efforts may be resumed if new evidence or leads are discovered at a later date.



MONTHLY TRAINING REPORT

March 2018

Sworn	Civilian	Туре	Description	SCCJA	Telecourse	In-Service	Other
		In-Service	MASC - LocalGovU - 1st Quarter 2017 Training			84	
10		In-Service	12 High Risk Tasks - Use of Force Video			10	
1		Advanced	Active Shooter Threat Instructor Program			-	40
1		In-Service	ADA Job Candidate Interview Training			4	
1		Advanced	CDV - 2016 DV - Application of Law	2			
1		Advanced	Criminal Investigations				8
1	<u>-</u>	Advanced	Legal Update 2017 - 2018 January	1			
1		Advanced	Legal Update 2016 - 2017	1			
1		Advanced	Female Officer Survival - Phase I				16
1		Advanced	LEBA - Bicycle Officer Certification				40
1		Advanced	Lights, Sirens and Lasers Workshop				8
17		Advanced	NARCAN Training	34			
	1	In-Service	NCIC Level 2 CJIS Security Training			1	
	1	Advanced	NCIC Reaffirmation	1			
1	·	Advanced	TCI - At Scene - Phase I	80	_		
22		In-Service	Bias Based Profiling			44	
16		In-Service	HR Training - Reporting Injuries / Bodily Fluid Exposure			16	
			TOTAL	119.00	0.00	159.00	112.00
			TOTAL MONTHLY HOURS	390.00			

 SCCJA
 Telecourse
 In-Service
 Other

 PREVIOUS REPORT TOTAL
 207.00
 0.00
 140.50
 25.50

. . . 4

 CURRENT MONTH TOTALS
 119 00
 0 00
 159 00
 112 00

 YEAR TO DATE TOTALS
 326 00
 0 00
 299 50
 137 50

DEPARTMENT HOURS YEAR TO DATE 763.00

Isle of Palms Police Department

Overtime Report MARCH 2018

Category	<u>Hours</u>				
Animal Control	0.50				
Beach Security	264.00				
Court - Livability	2.50				
Court - Municipal	7.50				
Critical Incident	2.00				
Holdover Report	3.50				
Investigation Follow-up	9.50				
Meeting	4.00				
Officer Coverage	20.50				
Sick Coverage	11.00				
Special Assignment	77.25				
Supervisor Coverage	56.00				
Training	66.00				
Training Coverage	12.00				
Vacation Coverage	13.50				
Weekly Schedule	76.00				
TOTAL HOURS	625.75				
Reporting for Pay Periods - February 27, 2018 through March 26, 2018					

ISLE OF PALMS LIVABILITY REPORT MARCH 2018

LIVABILITY COMPLAINTS	ISLAND RESIDENT	1	OTHER LOCATIONS	CITATIONS	WARNINGS	UNFOUNDED	TOTAL COMPLAINTS	
NOISE	2	3	1	0	2	4	6	
BARKING DOG	1	3	1	0	3	2	5	
FIREWORKS	0	0	1	0	0	1	1	
TOTAL	3	6	3	0	5	7	12	
% BY CATEGORY	25%	50%	25%	0%	42%	58%		

TOTAL COYOTE SIGHTINGS	10

ADDITIONAL CALLS RELATED TO RENTAL PROPERTIES							
INFORMATION REPORT	1						
ASSIST OTHER AGENCY	0						
ALARM	5						
SIMPLE ASSAULT	0						
BURGLARY	2						
DOMESTIC DISPUTE	0						
MOTOR VEHICLE THEFT	0						
THEFT FROM MOTOR VEHICLE	0						
FRAUD	0						
PETIT LARCENY	0						
TOTAL	8						

ADDRESS	DATE	TIME	ISLAND RESIDENT	LONG TERM	SHORT TERM RENTAL	OTHER LOCATIONS	AGENCY RENTAL OR OWNER RENTAL	CITATION	WARNING	UNFOUNDED	NOISE	BARKING DOG	FIREWORKS	COYOTE SIGHTING
2803 Palm Blvd	3/2/2018	14:40	0	0	1	0	AGENCY			1	1			
3207 Palm Blvd	3/2/2018	23:42	0	0	1	0	AGENCY		1		1			
704 Ocean Blvd	3/8/2018	19:02	1	0 _	0	0	OWNER			1	_1_	l		
1008 Ocean Blvd	3/9/2018	12:19	0	0	0	1	0			1	1		<u> </u>	<u> </u>
29 31st Ave	3/9/2018	19:13	1	0	0	0	OWNER			1	11			
2803 Palm Blvd	3/22/2018	17:44	D	0	1	0	AGENCY		1		1			
Area of 307 Charleston Blvd	3/4/2018	19:11	0	0	0	1	0			1		1		
9 26th Ave	3/5/2018	8:19	1	0	0	0	0			1		1		<u> </u>
307 Charleston Blvd	3/19/2018	12:17	0	1	0	0	OWNER		1			1		
309 Charleston Blvd	3/19/2018	12:46	0	0	1	0	AGENCY		1			1		
307 Charleston Blvd	3/26/2018	16:50	0	1	0	. 0	OWNER		1			1		
On the Beach near Seagrove Ln	3/30/2018	21:08	0	0	0	1	0			1			1	
39th / Palm	3/5/2018	1:50												1
Palm / 6th	3/9/2018	8:02												1
11th / Oak Harbor	3/9/2018	9:58												1
2207 Hartnett	3/13/2018	15:50	1											1
10 Waterway Island Dr	3/14/2018	7:00												1
15 Waterway Island Dr	3/14/2018	7:35												1
4004 Palm	3/17/2018	21.20												1
Back Bay / Lagoon Rd	3/19/2018	21 17				•								1
24th Ave / Beach	3/23/2018	7 10												1
Palm / 3rd	3/28/2018	1.53							Ĺ					1
			l	}	,								<u> </u>	
													<u> </u>	
			1											
			i											
			i											
			i e				i							
					i									
			 				ĺ							
			i											
			İ	İ										
		i	1											
			1	<u> </u>										
	_		1											1
			1											
			1	 									1	
			-	 	-		1							