



SIGNIFICANT DEPARTMENTAL ACTIONS

Incidents of interest in October include 53 arrests, 536 traffic stops, 14 drug related charges, 202 traffic citations, and 6 arrests for driving under the influence.

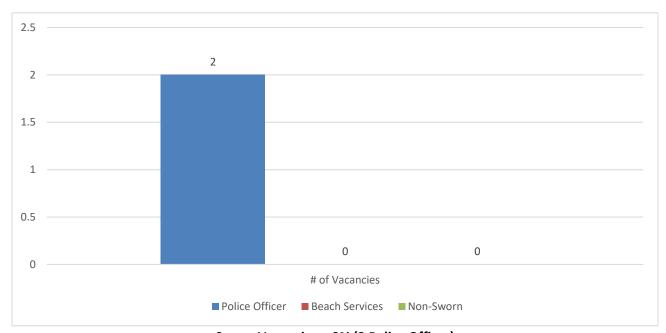
A CTIVITY CLIBARA A DV	ОСТ	YTD	ОСТ	YTD
ACTIVITY SUMMARY	2023	2023	2022	2022
Calls for Service	1057	11296	787	9684
Incident Reports		1079	68	605
Traffic Collisions		94	0	94
Traffic Stops	536	4365	296	3271
Bicycle Stops	2	5	0	9
Golf Cart Stops	3	70	20	110
Marine Calls for Service	2	15	0	31
Arrests	53	545	36	442
State Law Violations	230	8598	122	1457
City Ordinance Violations	16	200	6	52
Warning Citations	343	2915	204	2338
Parking Citations	68	4711	11	2850
Isle of Palms Warrants Served	4	94	2	66
Criminal Investigations-Cases Opened	17	140	15	118
Criminal Investigations-Cases Closed	5	43	3	41
Training Hours	141	3352	483	2303
Coyote Sightings	14	46	0	47
Beach Wheel Chairs Issued	22	86	3	72
REPORTS BY OFFENSE TYPES	ОСТ	OBER	Υ	ΤD
	20	23	20	23
DUI		6	8	86
Other Alcohol Offense		3	8	86
Arson/Suspicious Fire		0	(0
Rape/Sexual Assault		0		4
Assault		3	4	1
Indecent Exposure		0		1
Harassment		0		5
Drug Incident	2	1	2	46
Homicide/Manslaughter		0	(0
Traffic	4	4	3	63
DUS	3	10	1	68
Robbery		0		1
Burglary		0		5
Theft from Motor Vehicle		5	1	.1
Motor Vehicle Theft		1		5
Larceny		3	4	19
Fraud		4	2	27
Suicide (Actual or Attempted)		0		2
Vandalism		2		.6
Weapon Law Violations		0	1	.6
All Other Offenses	4	19	4	19
ТОТА	1	71	15	551

	OCT	YTD	ОСТ	YTD
<u>CHARGES</u>	2023	2023	2022	2022
Attempted Murder	0	5	0	0
Assault	1	13	0	4
Domestic Violence	0	6	0	7
Public Disorderly	2	22	2	35
Burglary	0	5	0	0
Possession of Stolen Vehicle	0	1	0	0
Grand Larceny	0	1	0	1
All Other Larceny	0	5	0	1
Fraud	0	2	1	1
Gun Violation	0	19	0	12
Drug Violations/Sale/Manufacture/ Distribution/Etc.	1	14	1	17
Possession of Controlled Substance	0	7	0	9
Other Drug Possession Methamphetamine/ Cocaine/Cocaine Base/Ecstasy/MDMA/Etc.	0	7	0	13
Simple Possession of Marijuana/Possession 1 oz. or less	7	97	7	81
Drug Equipment Violation	6	29	5	45
Vandalism/Damage to Property	0	1	0	1
Driving Under Suspension	32	176	6	90
Driving Under Influence	6	86	16	105
Other Alcohol Violation	4	114	9	89
Speeding	17	233	18	259
Other Traffic Related	153	931	49	725
Golf Cart Violation	0	9	8	21
Moped Violation	0	0	0	0
Marine Violation	0	0	0	2
Resisting/Hindering/Assaulting Public Official or Police Officer	3	12	1	8
False Information to Police	0	2	0	2
Failure to Stop for Police/Evade/Elude	0	4	0	2
Animal Violation	2	58	0	6
Noise Violation	2	9	0	1
Littering	0	2	1	2
Indecent Exposure	0	1	0	0
Business License	7	75	6	8
All Other Charges	7	53	0	16
TOTAL		1999	130	1563
TOTAL	230	1933	130	1303





Police Department Vacancies

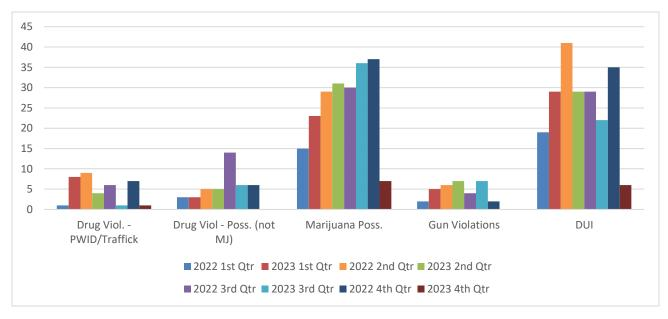


Sworn Vacancies – 9% (2 Police Officer)

Beach Service Officer Vacancies – 0 (Seasonal Position)

Non-Sworn Vacancies – 0

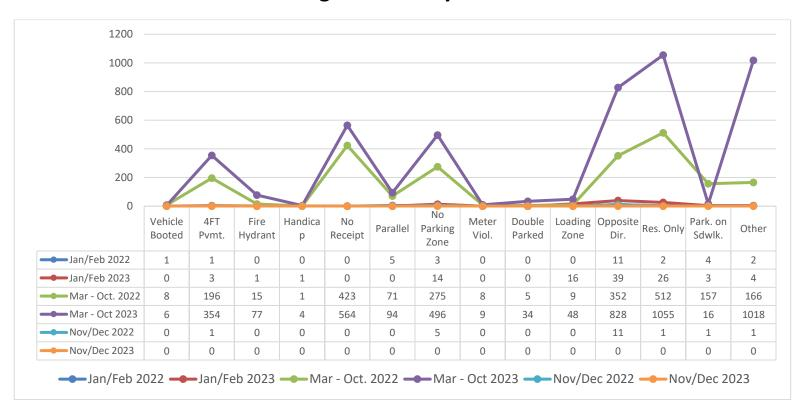
Drug, Gun, and DUI Charge Trend



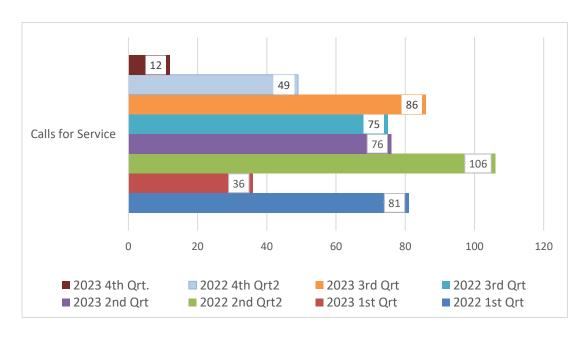




Parking Citations by Violation



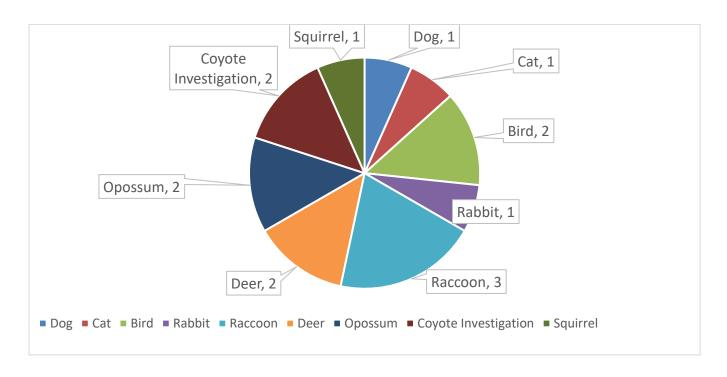
Animal Control Calls for Service



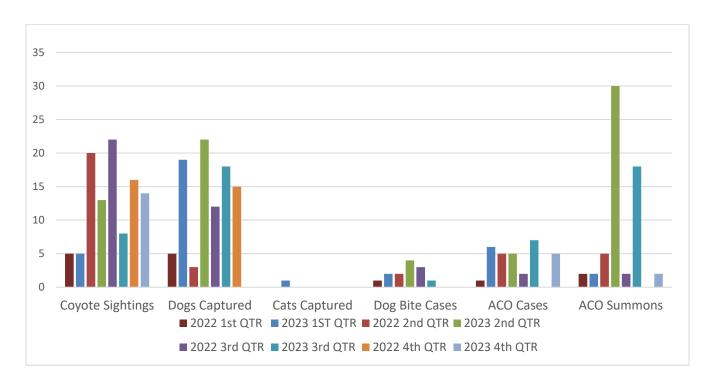




Animal Control Calls by Animal Type



Animal Control Statistics





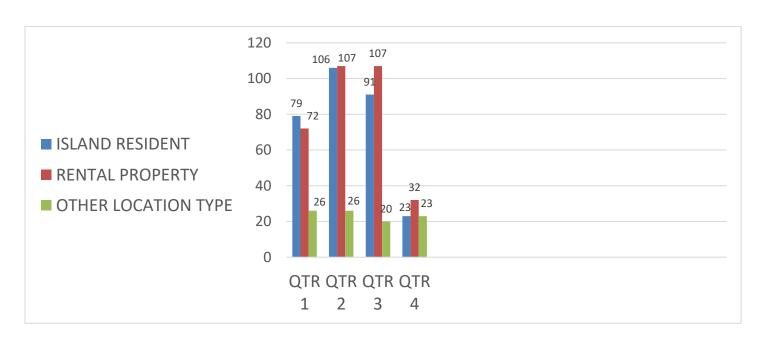


Livability Statistics

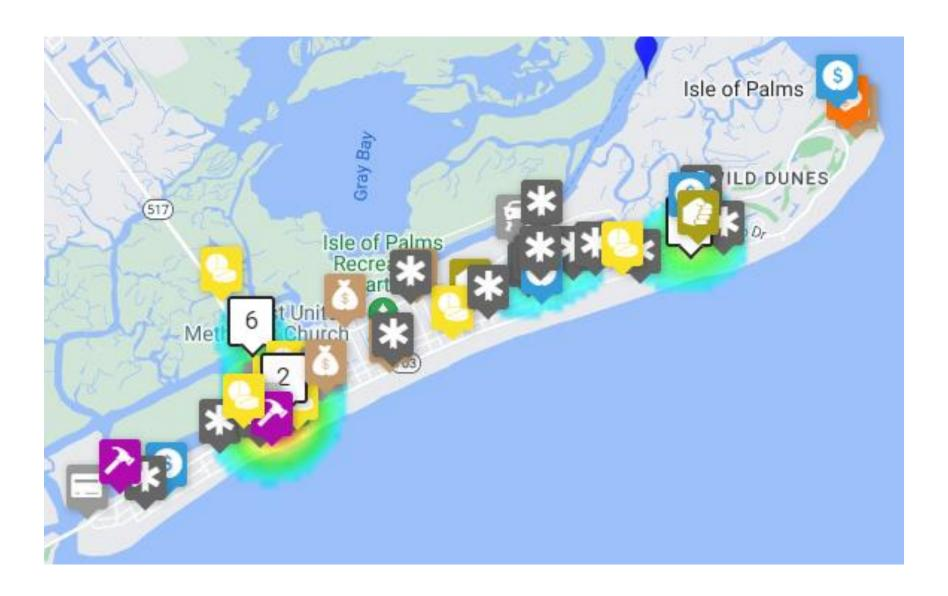
LIVABILITY COMPLAINTS	ISLAND RESIDENT	RENTAL PROPERTY	OTHER LOCATIONS	TOTAL COMPLAINTS
NOISE	7	4	14	25
FIREWORKS	0	0	0	0
UNKEMPT LOTS	0	0	0	0
RIGHT-OF-WAY OBSTRUCTION	0	0	8	8
BUSINESS LICENSE	2	4	1	7
OTHER RENTAL PROPERTY				
VIOLATIONS NOT LISTED	0	1	0	1
SHORT TERM RENTAL				
OCCUPANCY VIOLATIONS	0	0	0	0
SHORT TERM RENTAL VEHICLE				
LIMIT VIOLATIONS	0	0	0	0
ROLL CART VIOLATIONS	14	23	0	37
TOTAL	23	32	23	78
% BY CATEGORY	29%	41%	29%	

COMPLAINT DISPOSITION	UNFOUNDED	WARNINGS	CITATIONS
25	13	10	2
0	0	0	0
0	0	0	0
8	0	8	0
7	0	0	7
1	0	0	1
0	0	0	0
0	0	0	0
37	0	33	4
78	13	51	14
	17%	65%	18%

Livability Complaint by Property Type



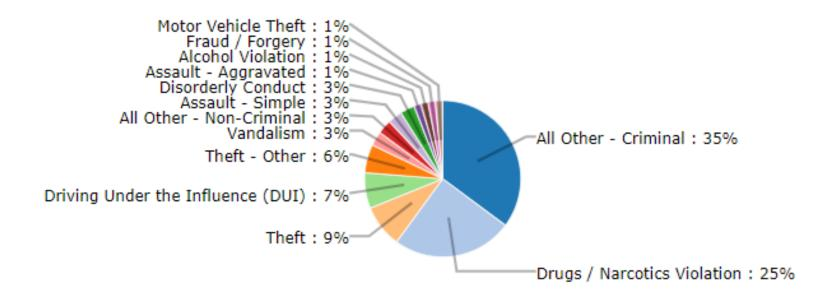
INCIDENT REPORT DENSITY/HEAT MAP OCTOBER 2023



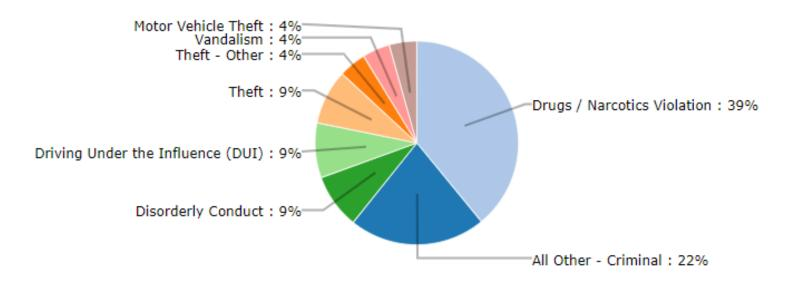




Reported Incident Crime Class Types

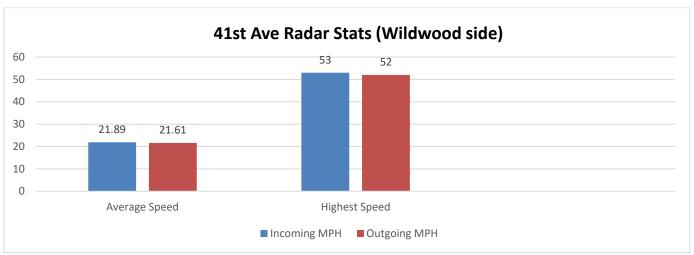


Reported Incident Crime Class Types (Red Area)





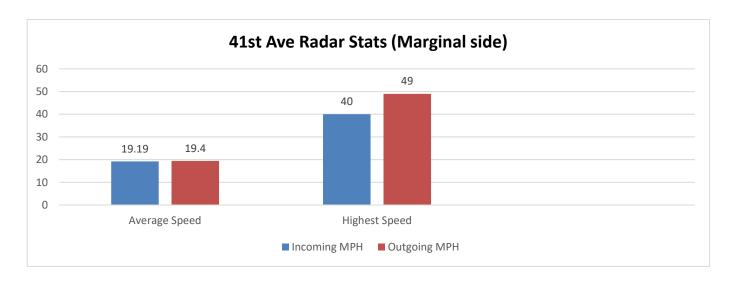




Total Incoming Vehicles – 29,007 Total Outgoing Vehicles – 29,250

Busiest day of the month: October 28, 2023

vehicles incoming – 1,201 vehicles outgoing – 1,147



Total Incoming Vehicles – 20,369 Total Outgoing Vehicles – 17,061

Busiest days of the month: October 28, 2023

vehicles incoming – 809 vehicles outgoing – 649