

ISLE OF PALMS POLICE DEPARTMENT MONTHLY REPORT JANUARY 2023



SIGNIFICANT DEPARTMENTAL ACTIONS

Incidents of interest in January include 34 arrests, 279 traffic stops, 11 drug related charges, 1 weapon charge, 69 traffic citations, and 5 arrests for driving under the influence.

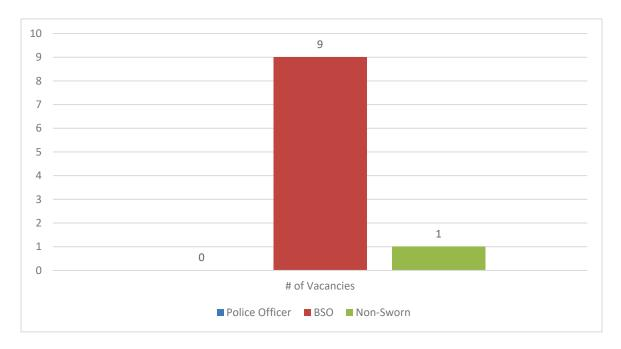
ACTIVITY SUMMARY	JAN 2023	YTD 2023	JAN 2022	YTD 2022	<u>CHARGES</u>		YTD 2023	JAN 2022	YTD 2022
Calls for Service	618	618	547	547	Assault		3	0	0
Incident Reports	62	62	39	39	Domestic Violence		1	0	0
Traffic Collisions	2	2	3	3	Public Disorderly	2	2	0	0
Traffic Stops	279	279	189	189	Burglary		0	0	0
Bicycle Stops	0	0	1	1	Possession of Stolen Vehicle		0	0	0
Golf Cart Stops	1	1	0	0	Grand Larceny	0	0	0	0
Marine Calls for Service	0	0	1	1	All Other Larceny	1	1	0	0
Arrests	34	34	17	17	Fraud	0	0	0	0
State Law Violations	95	95	54	54	Gun Violation	1	1	0	0
City Ordinance Violations	10	10	3	3	Drug Violations/Sale/Manufacture/ Distribution/Etc.		1	0	0
Warning Citations	218	218	165	165	Possession of Controlled Substance		0	0	0
Parking Citations	12	12	13	13	Other Drug Possession Methamphetamine/ Cocaine/Cocaine Base/Ecstasy/MDMA/Etc.	2	2	0	0
Isle of Palms Warrants Served	6	6	0	0	Assault33Domestic Violence11Public Disorderly22Burglary00Possession of Stolen Vehicle00Grand Larceny00All Other Larceny11Fraud00Gun Violation11Drug Violations/Sale/Manufacture/11Distribution/Etc.00Other Drug Possession Methamphetamine/22		7	3	3
Criminal Investigations-Cases Opened	12	12	5	5	Drug Equipment Violation	1	1	1	1
Criminal Investigations-Cases Closed	2	2	0	0	Vandalism/Damage to Property	1	1	0	0
Training Hours	132	132	5	5	Driving Under Suspension	8	8	2	2
Livability Cases	0	0	3	3	Driving Under Influence		5	4	4
Coyote Sightings	11	11	1	1	Other Alcohol Violation	7	7	3	3
Beach Wheel Chairs Issued	2	2	N/A	N/A	Speeding	24	24	15	15
	JAN	JARY	Y	ſD	Other Traffic Related	37	37	24	24
REPORTS BY OFFENSE TYPES	2023		2023		Golf Cart Violation	0	0	0	0
DUI	ļ	5	4	4	Moped Violation	0	0	0	0
Other Alcohol Offense	ļ	5	4	4	Marine Violation	0	0	0	0
Arson/Suspicious Fire	()	(0		0	0	0	0
Rape/Sexual Assault	:	1	(C	False Information to Police	0	0	0	0
Assault	4	4	(D	Failure to Stop for Police/Evade/Elude	0	0	0	0
Indecent Exposure	(C	(D	Animal Violation	0	0	1	1
Harassment	(C	(D	Noise Violation	0	0	0	0
Drug Incident	1	.5	1	8	Littering	0	0	0	0
Homicide/Manslaughter	(C	(D	Indecent Exposure	0	0	0	0
Traffic	1	.4	1	8	Business License	10	10	1	1
DUS	5	8		2	All Other Charges	0	0	3	3
Robbery	(C	(0	TOTAL	111	111	57	57
Burglary	()	(D					
Theft from Motor Vehicle	0		0						
Motor Vehicle Theft	()		0					
Larceny		3		- D					
Fraud		1		1					
Suicide (Actual or Attempted))		0					
Vandalism	:	1		0					
Weapon Law Violations	:	1	(0					
All Other Offenses		9		.8					
		-	1 1	-					



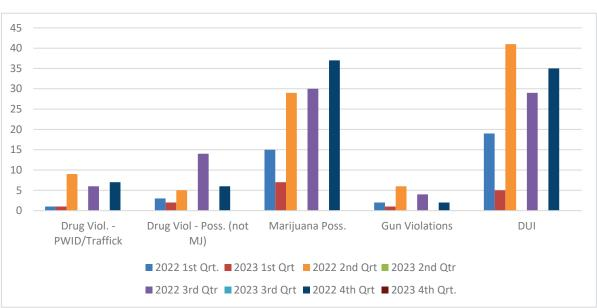
ISLE OF PALMS POLICE DEPARTMENT MONTHLY REPORT JANUARY 2023



Police Department Vacancies

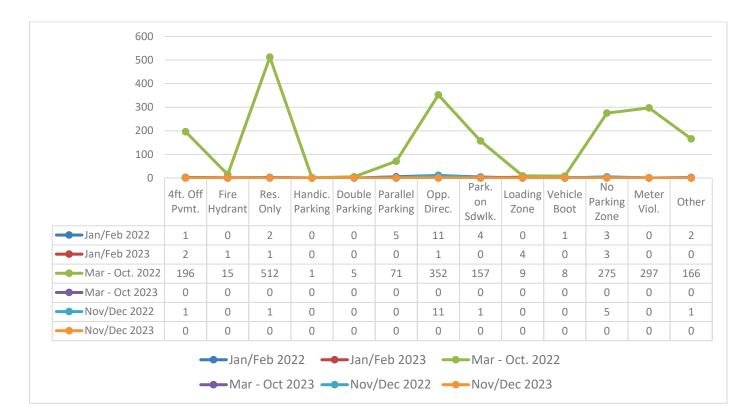


Sworn Vacancies – 0 (1 in Academy, 2 in Pre-Academy) Beach Service Officer Vacancies – 100% (9 Beach Services) Non-Sworn Vacancies – 12.5% (1 Part Time Code Enforcement)

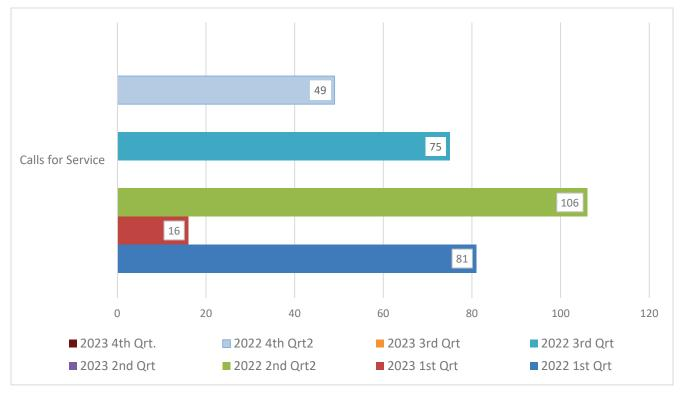


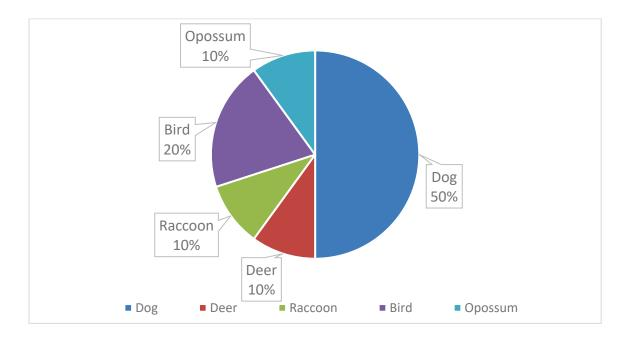
Drug, Gun, and DUI Charge Trend

Parking Citations by Violation



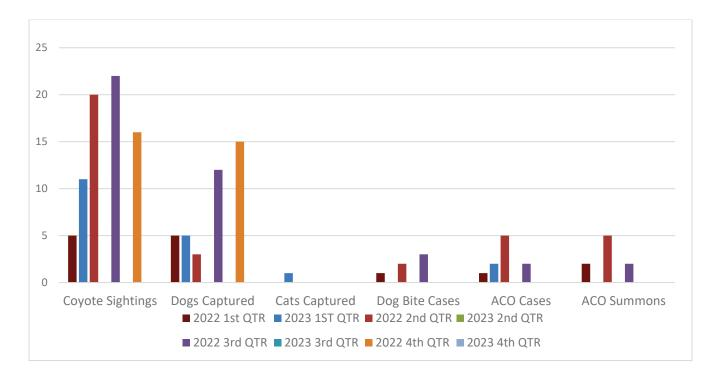
Animal Control Calls for Service





Animal Control Calls by Animal Type

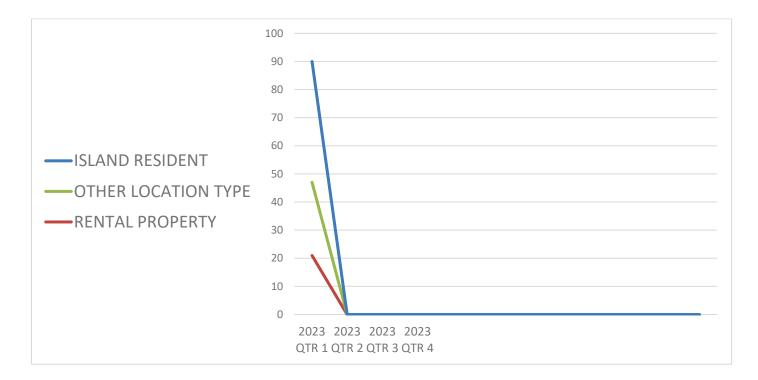
Animal Control Stats



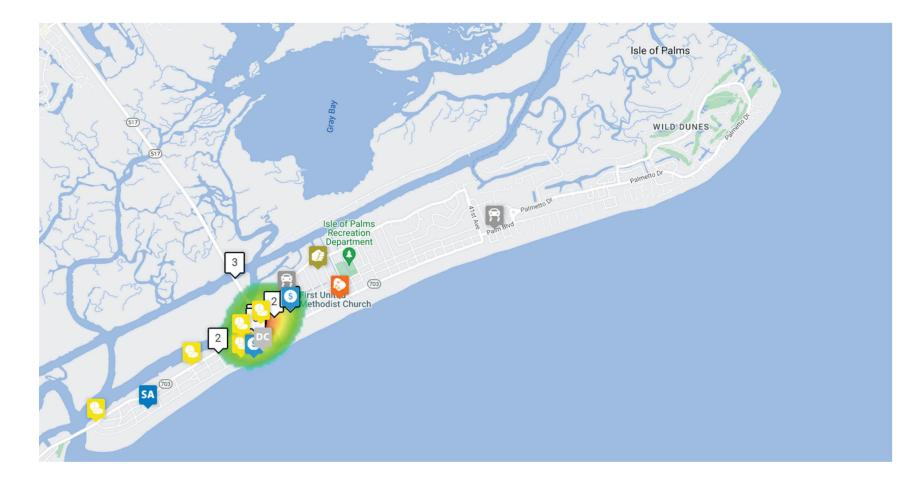
Livability Statistics

LIVABILITY COMPLAINTS	ISLAND RESIDENT	RENTAL PROPERTY	OTHER LOCATIONS	OTHER TOTAL OCATIONS COMPLAINTS		TIONS	WARNINGS	UNFOUNDED	COMPLAINT DISPOSITION	
NOISE	3	2	0	5		0	5	0	5	
NOISE/LOUD PARTY	0	0	0	0		0	0	0	0	
NOISE/CONSTRUCTION										
VIOLATIONS	2	0	0	2		0	2	0	2	
BARKING DOG	2	0	0	2		0	0	0	0	
DOG AT LARGE	3	0	0	3		0	0	0	0	
FIREWORKS	0	0	0	0		0	0	0	0	
UNKEMPT LOTS	0	3	0	3		0	3	0	3	
RIGHT-OF-WAY OBSTRUCTION	0	0	17	17		0	17	0	17	
BUSINESS LICENSE	21	1	9	31		10	21	5	36	
VIOLATIONS	0	0	0	0		0	0	0	0	
SHORT TERM RENTAL										
OCCUPANCY VIOLATIONS	0	0	0	0		0	0	0	0	
SHORT TERM RENTAL VEHICLE										
LIMIT VIOLATIONS	0	0	0	0		0	0	0	0	
ROLL CART VIOLATIONS	12	15	0	27		0	32	0	32	
TOTAL	43	21	26	90		10	80	5	95	
% BY CATEGORY	48%	23%	29%		1	.1%	84%	5%		

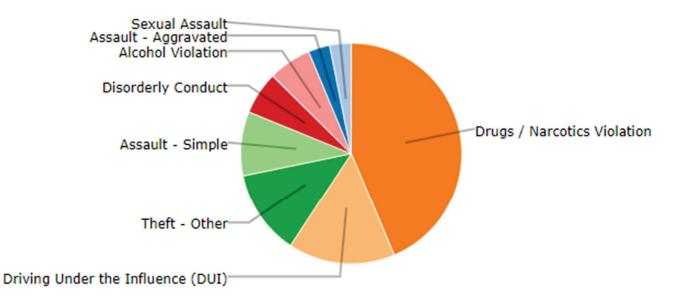
Livability Complaint by Property Type



INCIDENT REPORT DENSITY/HEAT MAP



Reported Incident Crime Class Types



Reported Incident Crime Class Types (Red Area)

