Compensation Study City of Isle of Palms, SC





Evergreen Solutions, LLC







Project Phases

Internal Review External Review



Recommendations



Purpose of a Compensation Study

An organization's employees are its most valuable resource and greatest asset. A compensation study is an important tool used by organizations to maintain a competitive advantage.

Recruiting & Retaining Top-Tier Talent	Improving Employee Morale	Improving Organization Culture	Creating and Maintaining a Healthy Budget
--	------------------------------	--------------------------------------	---



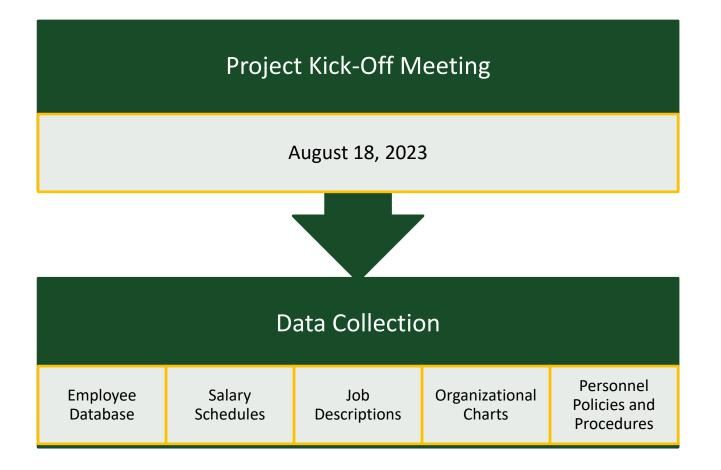
Study Goals

Review current compensation system to ensure internal equity

Survey peer organizations to ensure external equity Produce recommendations to provide the City with a system that is equitable, both internally and externally









Assessment of Current Conditions

Current structure found to be well organized

3 Pay plans – one open range and two step plans

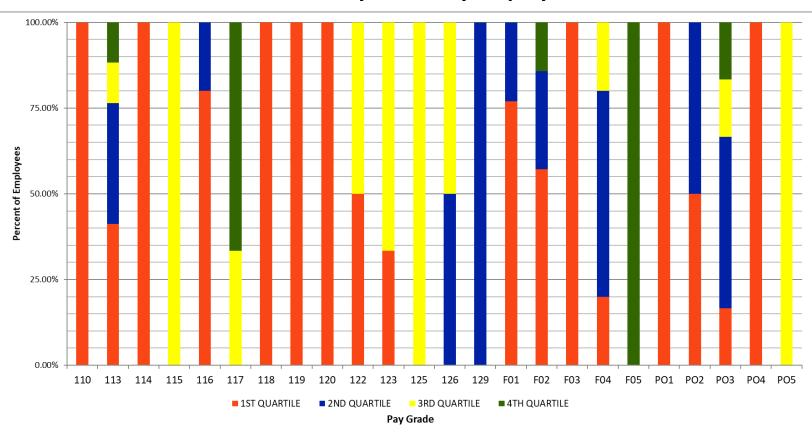
Salary Distribution

Approximately 76% of employees are below the midpoint of their respective pay range; 53% fall within the 1st quartile

In general, tenure increases throughout the quartiles

Evergreen Solutions, LLC

Assessment of Current Conditions



Quartile Analysis for City Employees



Employee Outreach Survey

Survey released to all employees on September 13, 2023 Received 81 survey responses Employees shared that they came to work for the City as well as remain because of the following:

Location

Opportunity to Make a Positive Impact

Coworkers/Work Environment

Type of Work



Employee Outreach

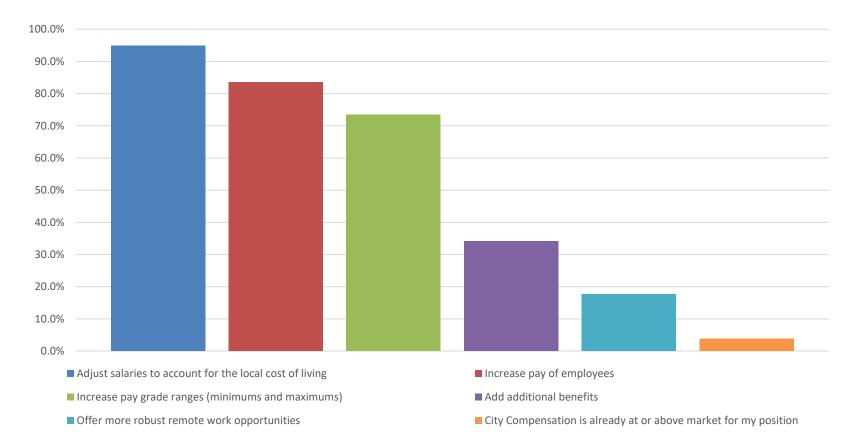
Compensation Concerns

- Starting salaries for entry-level positions
- Compression between new and tenured employees as well as between employees and supervisors
- Would like more communication regarding how starting pay is determined
- Incentives for education/certifications
- Competitive salaries with surrounding municipalities



Employee Outreach

Employee Suggestions for the City to be More Competitive with Market





Market Salary Survey

- Data was solicited from 15 peers
- Identified peers are close in proximity and represent employers that the City often competes with for quality employees.
- Bolded peers only provided average actual salary data (no defined ranges)

Warker Peers					
City of Isle of Palms					
City of Beaufort, SC					
City of Charleston, SC					
City of Folly Beach, SC					
City of Myrtle Beach, SC					
City of North Charleston, SC					
Town of Bluffton, SC					
Town of Edisto Beach, SC					
Town of Mount Pleasant, SC					
Town of Sullivan's Island, SC					
Town of Summerville, SC					
City of Charleston, SC Fire Department					
City of Myrtle Beach, SC Fire Department					
Town of Mount Pleasant, SC Fire Department					
Town of Sullivan's Island, SC Fire Department					
Charleston County, SC					



Market Salary Survey, cont.

- 42 classifications used as benchmarks
- Over 300 data points collected
- Results finalized in November 2023

Market Comparison at the 50 th Percentile								
At the Minimum	At the Midpoint	At the Maximum	Average Range					
11.6% Below	11.1% Below	11.0% Below	Spread: 47.5%					



Market Salary Survey, cont.

At the 50th percentile, there are 16 salary ranges that are greater than 10% behind market at the salary midpoint:





Salary Plan Considerations

Maintain consistency and transparency in structure

Allow for flexibility to meet future need and that is fiscally sustainable

Base plans at the 50th percentile; Adjust pay plans by market midpoint of about 11%



Implementation Cost Explanations

Implementation Option	Description
Bring to New Minimum/Closest Step	A calculation is performed so that each employee's salary is adjusted to the minimum of their classification's proposed pay grade. If their salary is already within the proposed pay range, no adjustment is made. The employee is then moved to the next highest/closest step.
Current Range Penetration Capped at 7.5%	A calculation is performed to determine the percentage through the current range an employee's salary falls. The employee's recommended salary calculation will place them at the same percentage through the proposed range or at a rate no more than a 7.5% increase to their current hourly rate.
Sten to Sten	This option calculates the cost of keeping each Public Safety employee on their current step within the new proposed plan.
Stan Pills (Ing	This option calculates the cost of moving each Public Safety employee up one step from their current step using the new proposed plan.



Implementation Costs by Option

Implementation Option	Total Implementation Cost	# Employees Receiving Adjustments	Ave Ad	rage Salary djustment	Average Percentage Adjustment
Bring to New Minimum	\$233,665.02	67	\$	3,487.54	6.9%
Current Range Penetration Capped at 7.5%	\$517,181.43	90	\$	5,746.46	9.6%
Step to Step*	\$461,266.64	48	\$	9,609.72	16.3%
Step Plus One*	\$514,840.73	48	\$	10,725.85	18.3%

*Public Safety only



Recommendations

Conduct small-scale salary surveys as needed to assess the market competitiveness of hard-to-fill classifications and/or classifications with retention issues and make changes to pay grade assignments if necessary.

Conduct a comprehensive classification and compensation study every three to five years subject to budget constraints and as market conditions are warranted.

Review and revise, as appropriate, existing pay practice guidelines including those for determining salaries of newly hired employees, progressing employee salaries through the pay plans, and determining pay increase for employees who have been promoted to a different classification.



Thank You!

Allie Crumpler, Consultant Evergreen Solutions, LLC

2528 Barrington Circle, Suite 2 Tallahassee, Florida 32308 850.383.0111 phone 850.383.1511 fax www.ConsultEvergreen.com

